North Bay Haven Charter Career Academy (A Component Unit of Bay County District School Board)

FINANCIAL STATEMENTS

June 30, 2021

Table of Contents



Independent auditors' report	1
Management's discussion and analysis	4
Basic Financial Statements	
Statement of net position and governmental fund balance sheet	11
Statement of activities and governmental fund revenues, expenditures and changes in fund balance	13
Statement of revenues and expenditures – budget and actual – general fund	15
Notes to financial statements	17
Required Supplementary Information	
Schedules of defined benefit pension plans	46
Supplementary Information	
Schedule of revenues and expenditures – general fund (management format)	50
Reports on Internal Control and Compliance Matters	
Independent auditors' report on internal control over financial reporting and on compliance and other matters based on an audit of financial statements performed in accordance with <i>Government Auditing Standards</i>	51
Independent auditors' management letter	53



Carr, Riggs & Ingram, LLC 14101 Panama City Beach Parkway Suite 200 Panama City Beach, FL 32413

(850) 784-6733 (850) 784-4866 (fax) www.cricpa.com

INDEPENDENT AUDITORS' REPORT

To the Board of Directors Bay Haven Charter Academy, Inc. Panama City, Florida

Report on the Financial Statements

We have audited the accompanying financial statements of the governmental activities, the discretely presented component unit, and the major fund of North Bay Haven Charter Career Academy (School), as of and for the year ended June 30, 2021, and the related notes to financial statements, which collectively comprise the School's basic financial statements as listed in the table of contents.

Management's Responsibility for the Financial Statements

Management is responsible for the preparation and fair presentation of these financial statements in accordance with accounting principles generally accepted in the United States of America; this includes the design, implementation, and maintenance of internal control relevant to the preparation and fair presentation of financial statements that are free from material misstatement, whether due to fraud or error.

Auditors' Responsibility

Our responsibility is to express opinions on these financial statements based on our audit. We conducted our audit in accordance with auditing standards generally accepted in the United States of America and the standards applicable to financial audits contained in *Government Auditing Standards*, issued by the Comptroller General of the United States. Those standards require that we plan and perform the audit to obtain reasonable assurance about whether the financial statements are free from material misstatement.

An audit involves performing procedures to obtain audit evidence about the amounts and disclosures in the financial statements. The procedures selected depend on the auditors' judgment, including the assessment of the risks of material misstatement of the financial statements, whether due to fraud or error. In making those risk assessments, the auditors consider internal control relevant to the entity's preparation and fair presentation of the financial statements in order to design audit procedures that are appropriate in the circumstances, but not for the purpose of expressing an opinion on the effectiveness of the entity's internal control. Accordingly, we express no such opinion. An audit also includes evaluating the appropriateness of accounting policies used and the reasonableness of significant accounting estimates made by management, as well as evaluating the overall presentation of the financial statements.

We believe that the audit evidence we have obtained is sufficient and appropriate to provide a basis for our audit opinions.

Opinions

In our opinion, the financial statements referred to above present fairly, in all material respects, the respective financial position of the governmental activities, the discretely presented component unit, and the major fund of North Bay Haven Charter Career Academy, as of June 30, 2021, and the respective changes in financial position, and the budgetary comparison for the general fund for the year then ended in accordance with accounting principles generally accepted in the United States of America.

Emphasis of Matter

As discussed in note 1, the financial statements present only North Bay Haven Charter Career Academy and do not purport to, and do not, present the financial position of Bay Haven Charter Academy, Inc. or Bay County District School Board as of June 30, 2021, the changes in their financial position, or, where applicable, their cash flows and respective budgetary comparison for the major funds for the year then ended in accordance with accounting principles generally accepted in the United States of America. Our opinions are not modified with respect to this matter.

Change in Accounting Principle

As described in note 1, the School has implemented GASB Statement No. 84, *Fiduciary Activities*, which includes guidance for identifying fiduciary activities for accounting and financial reporting purposes and how those activities should be reported. Implementation of this standard had no effect on beginning fund balances or net position. Our opinions are not modified with respect to this matter.

Other Matters

Required Supplementary Information

Accounting principles generally accepted in the United States of America require that management's discussion and analysis on pages 4 through 10, and the schedules of defined benefit pension plans on pages 46 through 49, be presented to supplement the basic financial statements. Such information, although not a part of the basic financial statements, is required by the Governmental Accounting Standards Board, who considers it to be an essential part of financial reporting for placing the basic financial statements in an appropriate operational, economic, or historical context. We have applied certain limited procedures to the required supplementary information in accordance with auditing standards generally accepted in the United States of America, which consisted of inquiries of management about the methods of preparing the information and comparing the information for consistency with management's responses to our inquiries, the basic financial statements, and other knowledge we obtained during our audit of the basic financial statements. We do not express an opinion or provide any assurance on the information because the limited procedures do not provide us with sufficient evidence to express an opinion or provide any assurance.

Other Information

Our audit was conducted for the purpose of forming opinions on the financial statements that collectively comprise the School's basic financial statements. The schedule of revenues and expenditures – general fund (management format) on page 50 is presented for the purpose of additional analysis and is not a required part of the basic financial statements. The schedule is the responsibility of

management and was derived from and relates directly to the underlying accounting and other records used to prepare the basic financial statements. Such information has been subjected to the auditing procedures applied in the audit of the basic financial statements and certain additional procedures, including comparing and reconciling such information directly to the underlying accounting and other records used to prepare the basic financial statements or to the basic financial statements themselves, and other additional procedures in accordance with auditing standards generally accepted in the United States of America. In our opinion, the schedule of revenues and expenditures — general fund (management format) is fairly stated in all material respects in relation to the basic financial statements as a whole.

Other Reporting Required by Government Auditing Standards

In accordance with *Government Auditing Standards*, we have also issued our report dated November 29, 2021, on our consideration of the School's internal control over financial reporting and on our tests of its compliance with certain provisions of laws, regulations, contracts, and grant agreements and other matters. The purpose of that report is solely to describe the scope of our testing of internal control over financial reporting and compliance and the results of that testing, and not to provide an opinion on the effectiveness of the School's internal control over financial reporting or on compliance. That report is an integral part of an audit performed in accordance with *Government Auditing Standards* in considering the School's internal control over financial reporting and compliance.

Certified Public Accountants

Panama City Beach, Florida

Can, Rigge & Ingram, L.L.C.

November 29, 2021

Management's Discussion and Analysis

Management's discussion and analysis provides an easily readable analysis of North Bay Haven Charter Career Academy's (School) financial activities. The analysis provides summary financial information for the School and should be read in conjunction with the School's financial statements.

Financial Highlights

- Total assets and deferred outflows of resources of the School exceeded total liabilities and deferred inflows of resources by \$743,407 (total net position). Of this amount, \$(1,020,311) is a deficit in unrestricted net position of governmental activities. Total net position also includes \$1,583,236 net investment in capital assets in the governmental activities.
- Total net position increased by \$146 during the year ended June 30, 2021.
- As of June 30, 2021, the general fund unassigned fund balance was \$868,677 or 12% of total general fund expenditures for the year.
- Governmental activities' total revenues increased 4% to \$7,413,667, while governmental activities' total expenses increased 8% to \$7,413,521.

Overview of the Financial Statements

This discussion and analysis is intended to serve as an introduction to the School's basic financial statements. The School's basic financial statements are comprised of three components: 1) government-wide financial statements, 2) fund financial statements, and 3) notes to financial statements. The government-wide financial statements present an overall picture of the School's financial position and results of operations. The fund financial statements present financial information for the School's major fund. The notes to financial statements provide additional information concerning the School's finances that may not otherwise be disclosed in the government-wide or fund financial statements.

Government-wide Financial Statements

The government-wide financial statements include the statement of net position and the statement of activities. These statements are designed to provide readers with a broad overview of the School's financial position in a manner similar to that of private-sector companies. Emphasis is placed on the net position of governmental activities as well as the change in net position. Governmental activities are the activities where the School's programs and services are reported including, but not limited to, instruction, operation and maintenance of plants and facilities, pupil transportation, extracurricular activities, capital outlay, debt service, and other support services. The School does not have any business-type activities.

The *statement of net position* presents information on all assets, deferred outflows of resources, liabilities, and deferred inflows of resources of the High School at the North Bay Haven campus, with the difference between them reported as *net position*. Increases or decreases in net position over time may serve as a useful indicator of the School's improving or declining financial position.

The statement of activities presents information on all revenues and expenses of the School and the change in net position for the fiscal year. Changes in net position are reported as soon as the underlying event giving rise to the change occurs, regardless of the timing of related cash flows. Thus, revenues and expenses are reported in the statement of activities for some items that will result in cash flows in future fiscal periods (e.g., uncollected fees).

Fund Financial Statements

A *fund* is a grouping of related accounts that is used to maintain control over resources that have been segregated for specific purposes or objectives. Individual funds have been established by the School to account for revenues that are restricted to certain uses or to comply with legal requirements. The major category of funds in the School's *fund financial statements* includes: governmental funds.

Fund financial statements provide financial information for the School's major fund and more detailed information about the School's activities. Governmental fund financial statements provide information on the *current* assets and liabilities of the fund, changes in *current* financial resources (revenues and expenditures), and *current* available resources.

Fund financial statements for the governmental fund includes a balance sheet and a statement of revenues, expenditures and changes in fund balance. The School's general fund also includes a statement of revenues and expenditures - budget and actual.

The government-wide financial statements and the fund financial statements provide different presentations of the School's financial position. Categorized by governmental activities and component units, the government-wide financial statements provide an overall picture of the School's financial standing. The government-wide financial statements, which are comparable to private-sector companies, provide a good understanding of the School's overall financial health and present the means used to pay for various activities, or functions provided by the School. All assets and deferred outflows of resources of the School, including buildings and land are reported in the statement of net position, as well as all liabilities and deferred inflows of resources, including outstanding principal on bonds and other long-term debt. The statement of activities includes depreciation on all long lived assets of the School. The fund financial statements provide a presentation of the School's major fund. In the case of the governmental fund, outlays for long lived assets are reported as expenditures and long-term liabilities, such as revenue bonds, are included as other financing sources in the fund financial statements in the year the liabilities are incurred. To facilitate a comparison between the fund financial statements and the government-wide financial statements, a reconciliation is provided.

Notes to financial statements provide additional detail concerning the financial activities and financial balances of the School. Additional information about the accounting practices of the School, investments of the School, and long-term debt are just a few of the items included in the notes to financial statements.

Financial Analysis of the School

The following schedule provides a summary of the assets, deferred outflows of resources, liabilities, deferred inflows of resources, and net position of the School. At the end of the fiscal year 2021, the School is able to report positive balances in all categories of net position with the exception of unrestricted net position.

Net Position Governmental Activities

June 30,	2021	2020
Current and other assets	\$ 2,652,671	\$ 2,763,491
Capital assets, net	12,868,549	12,403,306
Total assets	15,521,220	15,166,797
Deferred outflows of resources	1,214,658	1,031,034
Current liabilities	435,513	404,587
Noncurrent liabilities	15,434,707	14,795,885
Total liabilities	15,870,220	15,200,472
Deferred inflows of resources	122,251	254,098
Net position		
Net investment in capital assets	1,583,236	1,088,047
Restricted	180,482	341,867
Unrestricted	(1,020,311)	(686,653)
Total net position	\$ 743,407	\$ 743,261

Net investment in capital assets (e.g., land, buildings, and equipment), represents the majority of the School's net position. These capital assets are used to provide services to citizens; consequently, they are not available for future spending. It should be noted, that although the School's investment in its capital assets is reported net of related debt, the resources needed to repay this debt must be provided from other sources, since the capital assets themselves cannot be used to liquidate these liabilities.

A portion of the School's net position, \$180,482, represents resources that are subject to restrictions on how they may be used. The balance of unrestricted net position is a deficit of \$1,020,311.

The following schedule provides a summary of the changes in net position.

Changes in Net Position Governmental Activities

Year Ended June 30,	2021	2020
Revenues		
Intergovernmental	\$ 6,777,121	\$ 6,125,914
Lunchroom fees	27,670	45,734
Other fees	25,467	26,060
Other revenue from local sources	375,293	533,006
Donations	14,420	6,250
Interest	828	17,736
Sale of capital assets	1,725	-
Insurance recoveries	61,143	405,906
Transfers in	130,000	_
Total revenues	7,413,667	7,160,606
Expenses		
Instructional		
Regular instruction	3,457,321	3,038,821
Exceptional instruction	190,325	178,467
Other instruction	192,617	263,797
Support services		
Pupil services	244,396	242,032
Instructional media services	19,076	21,053
Instructional staff training services	27,708	29,451
Instructional related technology	59,787	42,955
Board services	53,190	26,978
General administrative services	303,242	343,980
Facilities acquisition and construction	17,708	166,525
School administrative services	634,193	614,177
Fiscal services	5,629	5,748
Food services	175,239	189,032
Pupil transportation services	78,558	95,327
Plant operations	513,958	352,086
Maintenance services	150,025	135,484
Depreciation	661,715	468,749
Interest	628,834	631,182
Total expenses	7,413,521	6,845,844
Increase in net position	\$ 146	\$ 314,762

For the year ended June 30, 2021, governmental activities' revenues exceeded expenses by \$146. Total revenues increased \$253,061 over the previous year. Revenues increased primarily as a result of an increase in revenue from Bay County District School Board partially offset by a decrease in insurance proceeds related to Hurricane Michael. Total expenses increased \$567,677 from the previous year. Expenses increased primarily as a result of an increase in plant operations and regular instruction.

Intergovernmental receipts generated 91% of the revenues of the governmental activities. Most of the governmental resources were expensed for regular and exceptional instruction (49%), plant operations and maintenance (9%), general and school administrative services (13%), depreciation (9%), and interest expense (8%).

Financial Analysis of the School's Fund

Governmental Fund

General Fund

The main operating fund of the School is the general fund. As of June 30, 2021, total assets were \$2,527,648 and total liabilities were \$229,511. At the end of fiscal year 2021, unassigned fund balance was \$868,677.

Analysis of General Fund Budget Variations

For the year ended June 30, 2021, the general fund expenditures exceeded the final budget by 5% mainly due to some unbudgeted capital outlays partially offset by instruction expenditures coming in under budget. Revenues, including other financing sources, exceeded the final budget by 1%.

Capital Assets Activity

The following schedule provides a summary of the School's capital assets. The School's total investment in capital assets as of June 30, 2021, was \$12,868,549 (net of accumulated depreciation). This investment in capital assets includes land, construction in progress, buildings, improvements, computers, and furniture, fixtures and equipment.

Capital Assets (Net of Accumulated Depreciation) Governmental Activities

June 30,	2021	2020
Land	\$ 742,173	\$ 742,173
Construction in progress	56,225	131,687
Buildings	9,549,413	9,563,965
Improvements	1,924,283	1,551,251
Computers	224,221	86,807
Furniture, fixtures and equipment	372,234	327,423
Total	\$ 12,868,549	\$ 12,403,306

Additional information about the School's capital assets can be found in note 3 of the notes to financial statements.

Debt Management

At the end of fiscal year 2021, the School had total bond debt outstanding in the amount of \$12,347,299 which is shown on the financial statements net of \$292,074 in discounts.

Outstanding Bond Debt Governmental Activities

June 30,	2021	2020
		_
Revenue bonds payable	\$ 12,055,225	\$ 12,085,094

More detail on the School's liabilities is presented in note 3 of the notes to financial statements.

Economic Factors and Next Year's Budget

In setting the budget for FY 2022, the School considered a number of issues, among them:

- Increased curriculum costs due to the need to address learning loss because of the Covid-19 pandemic
- Increased technology costs due to the need of student instruction both in and out of the classroom
- Increased professional development to address the needs of the educators in the classroom
- Increased maintenance costs due to equipment breakdown and environmental factors
- Increased salary and benefit costs due to higher salary and rising FRS, both statutory requirements
- Increased CARES Act Funding

Contacting the School's Finance Department

This financial report is designed to provide a general overview of North Bay Haven Charter Career Academy's finances. Questions concerning any of the information provided in this report or requests for additional information should be addressed to the Bay Haven Charter Academy, Inc.'s Finance Department, 2501 Hawks Landing Blvd, Panama City, Florida 32405. You may visit the School's website at http://www.bayhaven.org.

North Bay Haven Charter Career Academy Statement of Net Position and Governmental Fund Balance Sheet June 30, 2021

		General Fund	Adjustments (Note 2)	Statement of Net Position	Со	mponent Unit
Assets		runa	(Note 2)	or Net Position		Unit
Cash and cash equivalents	ς	1,050,537	\$ -	\$ 1,050,537	\$	38,027
Investments	Ţ	22	-	22	Y	-
Restricted investments		1,019,865	_	1,019,865		_
Accounts receivable, net		93,663	125,023	218,686		_
Due from other schools		266,628		266,628		_
Inventory		2,350	_	2,350		_
Prepaids		94,583	_	94,583		_
Capital assets, net		, -	12,868,549	12,868,549		_
Total assets		2,527,648	12,993,572	15,521,220		38,027
Deferred outflows of resources						
Deferred outflows related to pensions		_	1,214,658	1,214,658		_
Total deferred outflows of resources		_	1,214,658	1,214,658		
				_, :,;;;		
Total assets and deferred						
outflows of resources	\$	2,527,648	14,208,230	16,735,878		38,027
Liabilities						
Accounts payable and						
accrued expenses	\$	123,786		123,786		
Accrued salaries and benefits	Ş	1,722	_	1,722		_
Unearned revenue		104,003	_	104,003		_
Interest payable		104,003	206,002	206,002		_
Long-term liabilities			200,002	200,002		
Due within one year						
Accrued compensated absences,						
current portion		_	56,779	56,779		_
Revenue bonds, current portion		_	43,400	43,400		_
Due in more than one year			.5, .55	.5, .55		
Accrued compensated absences,						
net of current portion		_	26,788	26,788		_
Net pension liability		-	3,295,915	3,295,915		_
Revenue bonds, net of current portion		-	12,011,825	12,011,825		-
Total liabilities		229,511	15,640,709	15,870,220		

(Continued)

North Bay Haven Charter Career Academy Statement of Net Position and Governmental Fund Balance Sheet (Continued) June 30, 2021

	General Fund	Adjustments (Note 2)	Statement of Net Position	Component Unit
Deferred inflows of resources		-		
Deferred inflows related to pensions	\$ -	\$ 122,251	\$ 122,251	\$ -
Total deferred inflows of resources	-	122,251	122,251	
Fund balance/net position				
Fund balance				
Nonspendable	96,933	(96,933)	-	-
Restricted	1,156,396	(1,156,396)	-	-
Assigned	176,131	(176,131)	-	-
Unassigned	868,677	(868,677)	-	-
Total fund balance	2,298,137	(2,298,137)	-	_
Total liabilities, deferred inflows				
of resources, and fund balance	\$ 2,527,648	13,464,823	15,992,471	
Net position				
Net investment in capital assets		1,583,236	1,583,236	-
Restricted		180,482	180,482	38,027
Unrestricted		(1,020,311)	(1,020,311)	_
Total net position		\$ 743,407	\$ 743,407	\$ 38,027

North Bay Haven Charter Career Academy Statement of Activities and Governmental Fund Revenues, Expenditures and Changes in Fund Balance Year Ended June 30, 2021

	General Fund	Adjustments (Note 2)	Statement of Activities	Component Unit
Revenues				
Intergovernmental	\$ 6,652,098	\$ 125,023	\$ 6,777,121	\$ -
Lunchroom fees	27,670	-	27,670	-
Other fees	25,467	-	25,467	-
Other revenue from local sources	375,293	-	375,293	-
Donations	14,420	-	14,420	1,547
Interest	828	-	828	21
Total revenues	7,095,776	125,023	7,220,799	1,568
Expenditures/expenses				
Instructional				
Regular instruction	3,171,319	286,002	3,457,321	-
Exceptional instruction	176,591	13,734	190,325	-
Other instruction	192,617	-	192,617	-
Support services				
Pupil services	226,188	18,208	244,396	-
Instructional media services	17,887	1,189	19,076	-
Instructional staff training services	27,708	-	27,708	-
Instructional related technology	59,787	-	59,787	-
Board services	53,190	-	53,190	-
General administrative services	284,768	18,474	303,242	-
Facilities acquisition and construction	17,708	-	17,708	-
School administrative services	594,196	39,997	634,193	-
Fiscal services	5,629	-	5,629	-
Food services	169,288	5,951	175,239	-
Pupil transportation services	73,905	4,653	78,558	-
Plant operations	506,796	7,162	513,958	-
Maintenance services	146,584	3,441	150,025	-
Community services	-	-	-	20,627
Capital outlay				
Site, building and equipment	1,126,958	(1,126,958)	-	-
Depreciation	-	661,715	661,715	-
Debt service				
Principal and interest	659,496	(30,662)	628,834	-
Total expenditures/expenses	7,510,615	(97,094)	7,413,521	20,627

(Continued)

North Bay Haven Charter Career Academy Statement of Activities and Governmental Fund Revenues, Expenditures and Changes in Fund Balance (Continued) Year Ended June 30, 2021

	General Fund	A	djustments (Note 2)	tatement f Activities	Со	mponent Unit
Excess (deficit) of revenues over (under) expenditures/change in net position	\$ (414,839)	\$	222,117	\$ (192,722)	\$	(19,059)
Other financing sources (uses)						
Transfers in	130,000		-	130,000		-
Insurance recoveries	61,143		-	61,143		-
Sale of capital assets	1,725		-	1,725		
Total other financing sources (uses)	192,868		-	192,868		
Net change in fund balance/net position	(221,971)		222,117	146		(19,059)
Fund balance/net position - beginning of year	2,520,108		(1,776,847)	743,261		57,086
Fund balance/net position - end of year	\$ 2,298,137	\$	(1,554,730)	\$ 743,407	\$	38,027

North Bay Haven Charter Career Academy Statement of Revenues and Expenditures – Budget and Actual – General Fund Year Ended June 30, 2021

Revenues Final Amounts Final budget Intergovernmental \$ 6,546,426 \$ 6,546,426 \$ 6,546,426 \$ 105,672 Lunchroom fees 48,695 48,695 27,670 (21,025) Other fees 20,875 20,875 25,467 4,592 Other revenue from local sources 564,359 364,359 375,293 (189,066) Donations 2,464 2,464 14,440 11,956 Interest 3,289 3,289 328 (2,461) Total revenues 1,7186,108 7,186,108 7,095,776 190,332 Expenditures Instructional 3,420,768 3,420,768 3,171,319 249,449 Exceptional instruction 3,420,768 3,420,768 3,171,319 249,449 Exceptional instruction 3,420,768 3,420,768 3,171,319 249,449 Exceptional instructional reservices 2247,592 226,188 21,406 Support services 79,988 79,988 27,708 52,280		 Budgeted Amounts				Actual	Var	iance with
Intergovernmental		 Original		Final	Amounts		Fin	al Budget
Lunchroom fees 48,695 48,695 27,670 (21,025) Other fees 20,875 20,875 25,467 4,592 Other revenue from local sources 564,359 564,359 375,293 (189,066) Donations 2,464 2,464 14,420 11,956 Interest 3,289 3,289 828 (2,461) Total revenues 7,186,108 7,186,108 7,095,776 (90,332) Expenditures Instructional 3,420,768 3,420,768 3,171,319 249,449 Exceptional instruction 3,420,768 3,420,768 3,171,319 249,449 Exceptional instruction 333,655 333,655 192,617 141,038 Support services 247,592 247,592 226,188 21,404 Other instructional media services 21,066 21,066 17,887 3,179 Instructional staff training services 79,988 79,988 27,708 52,280 Instructional related technology 18,313 18,313 <								
Other fees 20,875 20,875 25,467 4,592 Other revenue from local sources 564,359 564,359 375,293 (189,066) Donations 2,464 2,464 14,420 11,956 Interest 3,289 3,289 828 (2,461) Total revenues 7,186,108 7,186,108 7,095,776 (90,332) Expenditures Instructional 3,420,768 3,420,768 3,171,319 249,449 Exceptional instruction 175,145 175,145 176,591 (1,446) Other instruction 333,655 333,655 192,617 141,038 Support services 247,592 247,592 226,188 21,404 Instructional media services 21,066 21,066 17,887 3,179 Instructional staff training services 79,988 79,988 27,708 52,280 Instructional related technology 18,313 18,313 59,787 (41,474) Board services 28,197 28,197 53,190		\$ 6,546,426	\$	6,546,426	\$		\$	-
Other revenue from local sources 564,359 564,359 375,293 (189,066) Donations 2,464 2,464 14,420 11,956 Interest 3,289 3,289 828 (2,461) Total revenues 7,186,108 7,186,108 7,095,776 (90,332) Expenditures Instructional 8egular instruction 3,420,768 3,420,768 3,171,319 249,449 Exceptional instruction 175,145 175,145 176,591 (1,446) Other instruction 333,655 333,655 192,617 141,038 Support services 247,592 247,592 226,188 21,404 Instructional media services 21,066 21,066 17,887 3,179 Instructional staff training services 79,988 79,988 27,708 52,280 Instructional related technology 18,313 18,313 59,787 (41,474) Board services 28,197 28,197 53,190 (24,993) General administrative services 54						-		
Donations 2,464 2,464 14,420 11,956 Interest 3,289 3,289 828 (2,461) Total revenues 7,186,108 7,186,108 7,095,776 (90,332) Expenditures Instructional 8 3,420,768 3,420,768 3,171,319 249,449 Exceptional instruction 175,145 175,145 176,591 (1,446) Other instruction 333,655 333,655 192,617 141,038 Support services 247,592 247,592 226,188 21,404 Instructional media services 21,066 21,066 17,887 3,179 Instructional related technology 18,313 18,313 59,787 (41,474) Board services 28,197 28,197 53,190 (24,993) General administrative services 309,387 309,387 284,768 24,619 Facilities acquisition 37,823 37,823 17,708 20,115 School administrative services 549,199 549,199	Other fees	20,875		20,875		25,467		4,592
Total revenues 3,289 3,289 828 (2,461) Total revenues 7,186,108 7,186,108 7,095,776 (90,332) Expenditures	Other revenue from local sources			•		-		
Total revenues 7,186,108 7,186,108 7,095,776 (90,332) Expenditures Instructional 8egular instruction 3,420,768 3,420,768 3,171,319 249,449 Exceptional instruction 175,145 175,145 176,591 (1,446) Other instruction 333,655 333,655 192,617 141,038 Support services 247,592 247,592 226,188 21,404 Instructional media services 21,066 21,066 17,887 3,179 Instructional related technology 18,313 18,313 59,787 (41,474) Board services 28,197 28,197 53,190 (24,993) General administrative services 309,387 309,387 284,768 24,619 Facilities acquisition 37,823 37,823 17,708 20,115 School administrative services 549,199 549,199 594,196 (44,997) Fiscal services 6,308 6,308 5,629 679 Food services 178,837	Donations	•		· ·		•		-
Expenditures Instructional Regular instruction 3,420,768 3,420,768 3,171,319 249,449 Exceptional instruction 175,145 175,145 176,591 (1,446) Other instruction 333,655 333,655 192,617 141,038 Support services 247,592 247,592 226,188 21,404 Instructional media services 21,066 21,066 17,887 3,179 Instructional staff training services 79,988 79,988 27,708 52,280 Instructional related technology 18,313 18,313 59,787 (41,474) Board services 28,197 28,197 53,190 (24,993) General administrative services 309,387 309,387 284,768 24,619 Facilities acquisition 37,823 37,823 17,708 20,115 School administrative services 549,199 549,199 594,196 (44,997) Fiscal services 6,308 6,308 5,629 679 Food services 178,837 178,837 169,288 9,549 Pupil transportation services 108,802 108,802 73,905 34,897 Plant operations 456,724 456,724 506,796 (50,072) Maintenance services 120,379 120,379 146,584 (26,205) Capital outlay Site, building and equipment 422,021 422,021 1,126,958 (704,937) Debt service Principal and interest 661,286 661,286 665,496 1,790				•				
Regular instruction 3,420,768 3,420,768 3,171,319 249,449	Total revenues	 7,186,108		7,186,108		7,095,776		(90,332)
Regular instruction 3,420,768 3,420,768 3,171,319 249,449 Exceptional instruction 175,145 175,145 176,591 (1,446) Other instruction 333,655 333,655 192,617 141,038 Support services 247,592 247,592 226,188 21,404 Instructional media services 21,066 21,066 17,887 3,179 Instructional staff training services 79,988 79,988 27,708 52,280 Instructional related technology 18,313 18,313 59,787 (41,474) Board services 28,197 28,197 53,190 (24,993) General administrative services 309,387 309,387 284,768 24,619 Facilities acquisition 37,823 37,823 17,708 20,115 School administrative services 549,199 549,199 594,196 (44,997) Fiscal services 6,308 6,308 5,629 679 Food services 178,837 178,837 169,288 9,549	Expenditures							
Exceptional instruction 175,145 175,145 176,591 (1,446) Other instruction 333,655 333,655 192,617 141,038 Support services 247,592 247,592 226,188 21,404 Instructional media services 21,066 21,066 17,887 3,179 Instructional staff training services 79,988 79,988 27,708 52,280 Instructional related technology 18,313 18,313 59,787 (41,474) Board services 28,197 28,197 53,190 (24,993) General administrative services 309,387 309,387 284,768 24,619 Facilities acquisition 37,823 37,823 17,708 20,115 School administrative services 549,199 549,199 594,196 (44,997) Fiscal services 6,308 6,308 5,629 679 Food services 178,837 178,837 169,288 9,549 Pupil transportation services 108,802 73,905 34,897	Instructional							
Other instruction 333,655 333,655 192,617 141,038 Support services 247,592 247,592 226,188 21,404 Instructional media services 21,066 21,066 17,887 3,179 Instructional staff training services 79,988 79,988 27,708 52,280 Instructional related technology 18,313 18,313 59,787 (41,474) Board services 28,197 28,197 53,190 (24,993) General administrative services 309,387 309,387 284,768 24,619 Facilities acquisition 37,823 37,823 17,708 20,115 School administrative services 549,199 549,199 594,196 (44,997) Fiscal services 6,308 6,308 5,629 679 Food services 178,837 178,837 169,288 9,549 Pupil transportation services 108,802 108,802 73,905 34,897 Plant operations 456,724 456,724 506,796 (50,072)	Regular instruction	3,420,768		3,420,768		3,171,319		249,449
Support services 247,592 247,592 226,188 21,404 Instructional media services 21,066 21,066 17,887 3,179 Instructional staff training services 79,988 79,988 27,708 52,280 Instructional related technology 18,313 18,313 59,787 (41,474) Board services 28,197 28,197 53,190 (24,993) General administrative services 309,387 309,387 284,768 24,619 Facilities acquisition 37,823 37,823 17,708 20,115 School administrative services 549,199 549,199 594,196 (44,997) Fiscal services 6,308 6,308 5,629 679 Food services 178,837 178,837 169,288 9,549 Pupil transportation services 108,802 108,802 73,905 34,897 Plant operations 456,724 456,724 506,796 (50,072) Maintenance services 120,379 120,379 146,584 (26,205) Capital outlay 51,200 422,021 1,126,958	Exceptional instruction	175,145		175,145		176,591		(1,446)
Pupil services 247,592 247,592 226,188 21,404 Instructional media services 21,066 21,066 17,887 3,179 Instructional staff training services 79,988 79,988 27,708 52,280 Instructional related technology 18,313 18,313 59,787 (41,474) Board services 28,197 28,197 53,190 (24,993) General administrative services 309,387 309,387 284,768 24,619 Facilities acquisition 37,823 37,823 17,708 20,115 School administrative services 549,199 549,199 594,196 (44,997) Fiscal services 6,308 6,308 5,629 679 Food services 178,837 178,837 169,288 9,549 Pupil transportation services 108,802 108,802 73,905 34,897 Plant operations 456,724 456,724 506,796 (50,072) Maintenance services 120,379 120,379 146,584 (26,205)	Other instruction	333,655		333,655		192,617		141,038
Instructional media services 21,066 21,066 17,887 3,179 Instructional staff training services 79,988 79,988 27,708 52,280 Instructional related technology 18,313 18,313 59,787 (41,474) Board services 28,197 28,197 53,190 (24,993) General administrative services 309,387 309,387 284,768 24,619 Facilities acquisition 37,823 37,823 17,708 20,115 School administrative services 549,199 549,199 594,196 (44,997) Fiscal services 6,308 6,308 5,629 679 Food services 178,837 178,837 169,288 9,549 Pupil transportation services 108,802 108,802 73,905 34,897 Plant operations 456,724 456,724 506,796 (50,072) Maintenance services 120,379 120,379 146,584 (26,205) Capital outlay Site, building and equipment 422,021 422,021	Support services							
Instructional staff training services 79,988 79,988 27,708 52,280 Instructional related technology 18,313 18,313 59,787 (41,474) Board services 28,197 28,197 53,190 (24,993) General administrative services 309,387 309,387 284,768 24,619 Facilities acquisition 37,823 37,823 17,708 20,115 School administrative services 549,199 549,199 594,196 (44,997) Fiscal services 6,308 6,308 5,629 679 Food services 178,837 178,837 169,288 9,549 Pupil transportation services 108,802 108,802 73,905 34,897 Plant operations 456,724 456,724 506,796 (50,072) Maintenance services 120,379 120,379 146,584 (26,205) Capital outlay Site, building and equipment 422,021 422,021 1,126,958 (704,937) Debt service Principal and interest 661,286 <td>•</td> <td>247,592</td> <td></td> <td>247,592</td> <td></td> <td>226,188</td> <td></td> <td>21,404</td>	•	247,592		247,592		226,188		21,404
Instructional related technology 18,313 18,313 59,787 (41,474) Board services 28,197 28,197 53,190 (24,993) General administrative services 309,387 309,387 284,768 24,619 Facilities acquisition 37,823 37,823 17,708 20,115 School administrative services 549,199 549,199 594,196 (44,997) Fiscal services 6,308 6,308 5,629 679 Food services 178,837 178,837 169,288 9,549 Pupil transportation services 108,802 108,802 73,905 34,897 Plant operations 456,724 456,724 506,796 (50,072) Maintenance services 120,379 120,379 146,584 (26,205) Capital outlay Site, building and equipment 422,021 422,021 1,126,958 (704,937) Debt service Principal and interest 661,286 661,286 659,496 1,790	Instructional media services	21,066		21,066		17,887		3,179
Board services 28,197 28,197 53,190 (24,993) General administrative services 309,387 309,387 284,768 24,619 Facilities acquisition 37,823 37,823 17,708 20,115 School administrative services 549,199 549,199 594,196 (44,997) Fiscal services 6,308 6,308 5,629 679 Food services 178,837 178,837 169,288 9,549 Pupil transportation services 108,802 108,802 73,905 34,897 Plant operations 456,724 456,724 506,796 (50,072) Maintenance services 120,379 120,379 146,584 (26,205) Capital outlay Site, building and equipment 422,021 422,021 1,126,958 (704,937) Debt service Principal and interest 661,286 661,286 659,496 1,790	Instructional staff training services			79,988				52,280
General administrative services 309,387 309,387 284,768 24,619 Facilities acquisition 37,823 37,823 17,708 20,115 School administrative services 549,199 549,199 594,196 (44,997) Fiscal services 6,308 6,308 5,629 679 Food services 178,837 178,837 169,288 9,549 Pupil transportation services 108,802 108,802 73,905 34,897 Plant operations 456,724 456,724 506,796 (50,072) Maintenance services 120,379 120,379 146,584 (26,205) Capital outlay Site, building and equipment 422,021 422,021 1,126,958 (704,937) Debt service Principal and interest 661,286 661,286 659,496 1,790	= -							
Facilities acquisition and construction 37,823 37,823 17,708 20,115 School administrative services 549,199 549,199 594,196 (44,997) Fiscal services 6,308 6,308 5,629 679 Food services 178,837 178,837 169,288 9,549 Pupil transportation services 108,802 108,802 73,905 34,897 Plant operations 456,724 456,724 506,796 (50,072) Maintenance services 120,379 120,379 146,584 (26,205) Capital outlay Site, building and equipment 422,021 422,021 1,126,958 (704,937) Debt service Principal and interest 661,286 661,286 659,496 1,790	Board services	28,197		28,197		53,190		(24,993)
and construction 37,823 37,823 17,708 20,115 School administrative services 549,199 549,199 594,196 (44,997) Fiscal services 6,308 6,308 5,629 679 Food services 178,837 178,837 169,288 9,549 Pupil transportation services 108,802 108,802 73,905 34,897 Plant operations 456,724 456,724 506,796 (50,072) Maintenance services 120,379 120,379 146,584 (26,205) Capital outlay Site, building and equipment 422,021 422,021 1,126,958 (704,937) Debt service Principal and interest 661,286 661,286 659,496 1,790	General administrative services	309,387		309,387		284,768		24,619
School administrative services 549,199 549,199 594,196 (44,997) Fiscal services 6,308 6,308 5,629 679 Food services 178,837 178,837 169,288 9,549 Pupil transportation services 108,802 108,802 73,905 34,897 Plant operations 456,724 456,724 506,796 (50,072) Maintenance services 120,379 120,379 146,584 (26,205) Capital outlay Site, building and equipment 422,021 422,021 1,126,958 (704,937) Debt service Principal and interest 661,286 661,286 659,496 1,790	•							
Fiscal services 6,308 6,308 5,629 679 Food services 178,837 178,837 169,288 9,549 Pupil transportation services 108,802 108,802 73,905 34,897 Plant operations 456,724 456,724 506,796 (50,072) Maintenance services 120,379 120,379 146,584 (26,205) Capital outlay Site, building and equipment 422,021 422,021 1,126,958 (704,937) Debt service Principal and interest 661,286 661,286 659,496 1,790	and construction	37,823		37,823		17,708		20,115
Food services 178,837 178,837 169,288 9,549 Pupil transportation services 108,802 108,802 73,905 34,897 Plant operations 456,724 456,724 506,796 (50,072) Maintenance services 120,379 120,379 146,584 (26,205) Capital outlay Site, building and equipment 422,021 422,021 1,126,958 (704,937) Debt service Principal and interest 661,286 661,286 659,496 1,790	School administrative services	549,199		549,199		594,196		(44,997)
Pupil transportation services 108,802 108,802 73,905 34,897 Plant operations 456,724 456,724 506,796 (50,072) Maintenance services 120,379 120,379 146,584 (26,205) Capital outlay Site, building and equipment 422,021 422,021 1,126,958 (704,937) Debt service Principal and interest 661,286 661,286 659,496 1,790	Fiscal services	6,308		6,308		-		679
Plant operations 456,724 456,724 506,796 (50,072) Maintenance services 120,379 120,379 146,584 (26,205) Capital outlay Site, building and equipment 422,021 422,021 1,126,958 (704,937) Debt service Principal and interest 661,286 661,286 659,496 1,790	Food services					-		•
Maintenance services 120,379 120,379 146,584 (26,205) Capital outlay Site, building and equipment 422,021 422,021 1,126,958 (704,937) Debt service Principal and interest 661,286 661,286 659,496 1,790	Pupil transportation services	108,802		108,802		73,905		34,897
Capital outlay 422,021 422,021 1,126,958 (704,937) Debt service Principal and interest 661,286 661,286 659,496 1,790	Plant operations	456,724		456,724		506,796		(50,072)
Site, building and equipment 422,021 422,021 1,126,958 (704,937) Debt service Principal and interest 661,286 661,286 659,496 1,790	Maintenance services	120,379		120,379		146,584		(26,205)
Debt service Principal and interest 661,286 661,286 659,496 1,790	•							
Principal and interest 661,286 661,286 659,496 1,790	Site, building and equipment	422,021		422,021		1,126,958		(704,937)
	Debt service							
Total expenditures 7,175,490 7.175,490 7.510.615 (335.125)	Principal and interest							
, , , , , , , , , , , , , , , , , , , ,	Total expenditures	7,175,490		7,175,490		7,510,615		(335,125)
Excess (deficit) of revenues over	Excess (deficit) of revenues over							
(under) expenditures 10,618 10,618 (414,839) (425,457)	(under) expenditures	10,618		10,618		(414,839)		(425,457)

(Continued)

North Bay Haven Charter Career Academy Statement of Revenues and Expenditures – Budget and Actual – General Fund (Continued) Year Ended June 30, 2021

	Budgeted Amounts			_	Actual	Va	riance with
	Original		Final		Amounts	Final Budget	
Other financing sources (uses)							
Transfers in (out)	\$ -	\$	-	\$	130,000	\$	130,000
Insurance recoveries	-		-		61,143		61,143
Sale of capital assets	-		-		1,725		1,725
Total other financing sources (uses)	-		-		192,868		192,868
Net change in fund balance	\$ 10,618	\$	10,618	\$	(221,971)	\$	(232,589)

Note 1: SUMMARY OF SIGNIFICANT ACCOUNTING POLICIES

North Bay Haven Charter Career Academy (School), a component unit of Bay County District School Board (District), was organized in May 2010 as a Florida nonprofit corporation. The School was granted a charter from the District to operate a public school, grades 9th through 12th within the District. The charter expires March 5, 2029. The District has the option to terminate the Charter before its expiration based on circumstances defined in the agreement.

Reporting Entity

North Bay Haven Charter Career Academy is one of five schools under the parent company, Bay Haven Charter Academy, Inc. Bay Haven Charter Academy Elementary School, Bay Haven Charter Academy Middle School, North Bay Haven Charter Elementary School, North Bay Haven Charter Middle School and North Bay Haven Charter Career Academy all have a common board of directors and common management under Bay Haven Charter Academy, Inc.

These financial statements include only the balances and activity of North Bay Haven Charter Career Academy and its component unit, entities for which the School is considered to be financially accountable or for which the nature and significance of the relationship with the primary government are such that their exclusion would cause the School's financial statements to be misleading or incomplete. They have been prepared for the purpose of complying with Section 10.850, Rules of the Auditor General for Audits of Charter Schools and Similar Entities, Florida Virtual School, and Virtual Instruction Program Providers, and are not intended to be a complete presentation of the financial position or the changes in financial position of Bay Haven Charter Academy, Inc. or of Bay County District School Board.

Based on the guidance provided in the American Institute of Certified Public Accountants, *Audit and Accounting Guide - Not-for-Profit Organizations*, and the provisions of Section 218.39(e), Florida Statutes, each charter school established under Florida Statutes 1002.33 is a governmental organization for financial reporting purposes. The accompanying financial statements of the School have been prepared in conformity with GAAP as prescribed by the Governmental Accounting Standards Board (GASB). GASB is the accepted standard setting body for governmental accounting and financial reporting.

The accounting policies of the School conform to generally accepted accounting principles (GAAP) as applied to governmental units. The more significant accounting policies used by the School are described below.

In evaluating the School as a reporting entity, management has considered all potential component units in accordance with Section 2100: *Defining the Financial Reporting Entity* of the Governmental Accounting Standards Board (GASB) Codification.

Note 1: SUMMARY OF SIGNIFICANT ACCOUNTING POLICIES (Continued)

Discretely Presented Component Unit - Bay Haven Charter Academy Foundation, Inc.

The Bay Haven Charter Academy Foundation, Inc. (Foundation) was formed as an educational support organization to solicit tax deductible contributions for construction of the school building and subsequent capital outlay projects for Bay Haven Charter Academy, Inc. The Foundation is operated solely for the benefit of the Schools. The Foundation is presented as a governmental fund type with fiscal year end of June 30. Due to the nature and significance of the Foundation's relationship with the School, exclusion of the Foundation's financial operations would render the School's financial statements incomplete or misleading. The Foundation's current activity is primarily associated with the North Bay Haven campus, therefore the activity has been allocated among the three North Bay Haven Charter schools. The Foundation is disclosed using the discrete presentation method to emphasize that it is a legally separate entity from the School.

Government-wide and Fund Financial Statements

The government-wide financial statements (i.e., the statement of net position and the statement of activities) report information on all of the nonfiduciary activities of the primary government and its component units. Governmental activities, which normally are supported by taxes, intergovernmental revenues, and other nonexchange transactions, are reported separately from business-type activities, which rely to a significant extent on fees and charges to external customers for support. Likewise, the primary government is reported separately from certain legally separate component units for which the primary government is financially accountable.

The statement of activities demonstrates the degree to which the direct expenses of a given function are offset by program revenues. Direct expenses are those that are clearly identifiable with a specific function. Program revenues include 1) charges to customers or applicants who purchase, use, or directly benefit from goods, services or privileges provided by a given function or segment, and 2) grants and contributions that are restricted to meeting the operational or capital requirements of a particular function. Taxes and other items not properly included among program revenues are reported instead as general revenues.

Separate financial statements are provided for the general fund which is the only governmental fund. The School does not have any proprietary funds or fiduciary funds.

Measurement Focus, Basis of Accounting and Financial Statement Presentation

The accounting and financial reporting treatment is determined by the applicable measurement focus and basis of accounting. Measurement focus indicates the type of resources being measured such as *current financial resources* or *economic resources*. The basis of accounting indicates the timing of transactions or events for recognition in the financial statements.

The government-wide financial statements are reported using the *economic resources measurement* focus and the accrual basis of accounting. Revenues are recorded when earned and expenses are recorded when a liability is incurred, regardless of the timing of related cash flows. Grants, insurance recoveries, and similar items are recognized as revenue as soon as all eligibility requirements imposed by the provider have been met.

Note 1: SUMMARY OF SIGNIFICANT ACCOUNTING POLICIES (Continued)

The governmental fund financial statements are reported using the *current financial resources* measurement focus and the modified accrual basis of accounting. Revenues are recognized as soon as they are both measurable and available. Revenues are considered to be available when they are collectible within the current period or soon enough thereafter to pay liabilities of the current period. For this purpose, the government considers revenues (other than insurance recoveries and grants) to be available if they are collected within 60 days of the end of the current fiscal period. The School considers insurance recoveries and grants available if approved by the third party within 90 days of the end of the current fiscal period and collected within one year of year-end. Expenditures generally are recorded when a liability is incurred, as under accrual accounting. However, debt service expenditures, as well as expenditures related to compensated absences, and claims and judgments, are recorded only when payment is due. General capital asset acquisitions are reported as expenditures in governmental funds. Issuance of long-term debt and acquisitions under capital leases are reported as other financing sources.

Intergovernmental revenues (except grants) and interest are all considered to be susceptible to accrual and so have been recognized as revenues of the current fiscal period. Entitlements are recorded as revenues when all eligibility requirements are met, including any time requirements, and the amount is received during the period or within the availability period for this revenue source (within 60 days of year-end). Expenditure-driven grants and insurance recoveries are recognized as revenue when the qualifying expenditures have been incurred and all other eligibility requirements have been met, and the amount is received during the period or within the availability period for this revenue source (within one year of year-end). All other revenue items are considered to be measurable and available only when cash is received by the School.

Government-wide Financial Statements

While separate government-wide and fund financial statements are presented, they are interrelated. The governmental activities column incorporates data from governmental funds. Separate financial statements are provided for the governmental fund.

As discussed earlier, the School has one discretely presented component unit. While the Foundation is considered to be a major component unit, it is nevertheless shown in separate column in the government-wide financial statements.

As a general rule, the effect of interfund activity has been eliminated from the government-wide financial statements. Exceptions to this general rule are transfers between the Schools within Bay Haven Charter Academy, Inc.

Fund Financial Statements

The fund financial statements provide information about the School's funds. Separate statements for each fund category—governmental, proprietary, and fiduciary—are presented when applicable. The emphasis of fund financial statements is on major governmental and enterprise funds, each displayed in a separate column. All remaining governmental and enterprise funds are aggregated and reported as nonmajor funds. Major individual governmental and enterprise funds are reported as separate columns in the fund financial statements.

Note 1: SUMMARY OF SIGNIFICANT ACCOUNTING POLICIES (Continued)

The School reports the following major governmental fund:

The *general fund* is the School's primary operating fund. It accounts for all financial resources of the general government, except those accounted for in another fund.

During the course of operations, the School has activity between schools for various purposes. Residual balances outstanding at year-end are reported as due from/to other schools. While these balances are reported in fund financial statements, certain eliminations are made in the preparation of the government-wide financial statements. Balances between the funds included in governmental activities (i.e., the governmental and internal service funds) are eliminated so that only the net amount is included as internal balances in the governmental activities column.

Budgetary Information

Budgetary basis of accounting

An operating budget is adopted and maintained by the governing board of the School pursuant to the requirements of Florida Statutes. The budget is adopted using the same basis of accounting that is used in the preparation of the fund financial statements.

Appropriations in all budgeted funds lapse at the end of the fiscal year even if they have related encumbrances. Encumbrances are commitments related to unperformed (executory) contracts for goods or services (i.e., purchase orders, contracts, and commitments). Encumbrance accounting is utilized to the extent necessary to assure effective budgetary control and accountability and to facilitate effective cash planning and control. While all appropriations and encumbrances lapse at year-end, valid outstanding encumbrances (those for which performance under the executory contract is expected in the next year) are re-appropriated and become part of the subsequent year's budget pursuant to state regulations.

Excess of expenditures over appropriations

For the year ended June 30, 2021, expenditures exceeded appropriations in total by \$335,125, due to some unbudgeted capital outlays partially offset by instruction expenditures coming in under budget. While Florida Statutes 1022.33(9) requires charter schools to adopt and maintain an annual budget they are legally allowed to overspend their budget.

Assets, Deferred Outflows, Liabilities, Deferred Inflows, and Net Position

Cash and cash equivalents

The School's cash and cash equivalents are considered to be cash on hand, demand deposits, and short-term highly liquid debt instruments with original maturities of three months or less.

Note 1: SUMMARY OF SIGNIFICANT ACCOUNTING POLICIES (Continued)

Investments

Investments of the School meet the specified criteria in GASB Codification Section I50: *Investments* to qualify to elect to measure their investments at amortized cost. Accordingly, the fair value of the School's position in investments is equal to the value of the pooled shares.

Receivables and payables

Allowance for doubtful accounts – Accounts receivable have been reported net of the allowance for doubtful accounts. There was no allowance for uncollectible amounts considered necessary at June 30, 2021.

Unearned revenue – Unearned revenue recorded on the governmental fund balance sheet represents amounts received before eligibility requirements have been met.

Inventory and prepaids

Inventory is valued at cost using the first-in/first-out method and consists of food service supplies. The cost of such inventory is recorded as an expenditure/expense when consumed rather than when purchased.

Certain payments to vendors reflect costs applicable to future accounting periods and are recorded as prepaids in both the government-wide and fund financial statements. The cost of prepaids are recorded as an expenditure/expense when consumed rather than when purchased.

Restricted assets

Certain assets of the School are classified as restricted assets on the statement of net position and governmental fund balance sheet because their use is limited by law through constitutional provisions or enabling legislation; or by restrictions imposed externally by creditors, grantors, contributors or laws or regulations of other governments. Special restricted asset accounts have been established to account for the sources and uses of these limited use assets as follows:

Bond and capital lease debt service accounts – Includes certain proceeds from issuance of revenue bonds, as well as certain resources set aside for the repayment of bonds or capital lease obligations.

Capital assets

Capital assets, which include property, plant, equipment, and infrastructure assets (e.g. athletic fields and outside structures), are reported in the governmental activities column in the government-wide financial statements. Capital assets, are typically defined by the School as assets with an initial, individual cost of more than \$750 and an estimated useful life in excess of two years.

Note 1: SUMMARY OF SIGNIFICANT ACCOUNTING POLICIES (Continued)

In the case of the initial capitalization of general infrastructure assets (i.e., those reported by governmental activities), the School has chosen to include all such items regardless of their acquisition date or amount. The School was able to estimate the historical cost for the initial reporting of these assets through back-trending (i.e., estimating the current replacement cost of the infrastructure to be capitalized and using an appropriate price-level index to deflate the cost to the acquisition year or estimated acquisition year). As the School constructs or acquires additional capital assets each period, including infrastructure assets, they are capitalized and reported at historical cost. The reported value excludes normal maintenance and repairs which are essentially amounts spent in relation to capital assets that do not increase the capacity or efficiency of the item or increase its estimated useful life. Donated capital assets are recorded at their estimated acquisition value at the date of donation.

Land and construction in progress are not depreciated. The other property, plant, equipment, and infrastructure of the primary government are depreciated using the straight-line method generally over the following estimated useful lives:

Buildings	40	Years
Furniture, fixtures and equipment	5 - 10	Years
Computers	3 - 5	Years
Improvements other than buildings	5 - 40	Years

Deferred outflows/inflows of resources

In addition to assets, the statement of financial position sometimes reports a separate section for deferred outflows of resources. This separate financial statement element represents a consumption of net position that applies to a future period and so will not be recognized as an outflow of resources (expense/expenditure) until then.

The School has one item that qualifies for reporting as deferred outflows of resources, the *deferred* outflows related to pensions, which is reported in the government-wide statement of net position. The deferred outflows related to pensions are an aggregate of items related to pensions as calculated in accordance with GASB Codification Section P20: Pension Activities — Reporting for Benefits Provided through Trusts That Meet Specified Criteria. The deferred outflows related to pensions will be recognized as either pension expense or a reduction in the net pension liability in future reporting years.

In addition to liabilities, the statement of financial position sometimes reports a separate section for deferred inflows of resources. This separate financial statement element represents an acquisition of net position that applies to a future period and so will not be recognized as an inflow of resources (revenue) until that time. The School has one item that qualifies for reporting as deferred inflows of resources. The *deferred inflows related to pensions* are an aggregate of items related to pensions as calculated in accordance with GASB Codification Section P20: *Pension Activities – Reporting for Benefits Provided through Trusts That Meet Specified Criteria*. The deferred inflows related to pensions will be recognized as a reduction to pension expense in future reporting years.

Note 1: SUMMARY OF SIGNIFICANT ACCOUNTING POLICIES (Continued)

Compensated absences

The School's policy permits employees to accumulate earned but unused vacation benefits, which are eligible for payment upon separation from government service. The liability for such leave is reported as incurred in the government-wide financial statements. A liability for those amounts is recorded in the governmental funds only if the liability has matured as a result of employee resignations or retirements. The liability for compensated absences includes salary-related benefits, where applicable. Accumulated sick leave lapses when employees leave the employ of the School and, accordingly upon separation from service, no monetary obligation exists.

Long-term obligations

In the government-wide financial statements, long-term debt and other long-term obligations are reported as liabilities in the applicable governmental activities statement of net position. Bond premiums and discounts are deferred and amortized over the life of the bonds and are recorded as an adjustment to interest expense. Bonds payable are reported net of the applicable bond premium or discount. In accordance with GASB Codification Section I30: *Interest Costs – Imputation*, bond issuance costs are expensed in the period incurred except for prepaid insurance costs.

In the fund financial statements, governmental fund types recognize bond premiums and discounts, as well as bond issuance costs, during the current period. The face amount of debt issued is reported as other financing sources. Premiums received on debt issuances are reported as other financing sources while discounts on debt issuances are reported as other financing uses.

Pensions

For purposes of measuring the net pension liability, deferred outflows of resources and deferred inflows of resources related to pensions, pension expense, information about the fiduciary net position, and additions to/deductions from the plan's fiduciary net position have been determined on the same basis as they are reported by the plan. For this purpose, benefit payments (including refunds of employee contributions) are recognized when due and payable in accordance with the benefit terms. Investments are reported at fair value.

Categories and classification of fund equity

Net position flow assumption — Sometimes the School will fund outlays for a particular purpose from both restricted (e.g., restricted bond or grant proceeds) and unrestricted resources. In order to calculate the amounts to report as restricted — net position and unrestricted — net position in the government-wide financial statements, a flow assumption must be made about the order in which the resources are considered to be applied. It is the School's policy to consider restricted — net position to have been depleted before unrestricted — net position is applied.

Note 1: SUMMARY OF SIGNIFICANT ACCOUNTING POLICIES (Continued)

Fund balance flow assumptions — Sometimes the School will fund outlays for a particular purpose from both restricted and unrestricted resources (the total of committed, assigned, and unassigned fund balance). In order to calculate the amounts to report as restricted, committed, assigned, and unassigned fund balance in the governmental fund financial statements a flow assumption must be made about the order in which the resources are considered to be applied. It is the School's policy to consider restricted fund balance to have been depleted before using any of the components of unrestricted fund balance. Further, when the components of unrestricted fund balance can be used for the same purpose, committed fund balance is depleted first, followed by assigned fund balance. Unassigned fund balance is applied last.

Fund balance policies – Fund balance of governmental funds is reported in various categories based on the nature of any limitations requiring the use of resources for specific purposes. The School itself can establish limitations on the use of resources through either a commitment (committed fund balance) or an assignment (assigned fund balance).

The provisions of GASB Statement No. 54, Fund Balance Reporting and Governmental Fund Type Definitions, specifies the following classifications:

Nonspendable fund balance – Nonspendable fund balances are amounts that cannot be spent because they are either (a) not in spendable form or (b) legally or contractually required to be maintained intact.

Restricted fund balance – Restricted fund balances are restricted when constraints placed on the use of resources are either: (a) externally imposed by creditors, grantors, contributors, or laws or regulations of other governments; or (b) imposed by law through constitutional provisions or enabling legislation.

Committed fund balance – The committed fund balance classification includes amounts that can be used only for the specific purposes determined by a formal action of the School's highest level of decision-making authority, which is the Board of Directors. Once a commitment is made, the limitation imposed remains in place until a similar action is taken to remove or revise the limitation.

Assigned fund balance – Amounts in the assigned fund balance classification are intended to be used by the School for specific purposes but do not meet the criteria to be classified as committed. Unlike commitments, assignments generally only exist temporarily. In other words, an additional action does not normally have to be taken for the removal of an assignment. Conversely, as discussed above, an additional action is essential to either remove or revise a commitment.

Unassigned fund balance – Unassigned fund balance is the residual classification for the general fund.

Revenues and Expenditures/Expenses

Revenues for current operations are received primarily from the State of Florida through the District pursuant to the funding provisions included in the School's charter. In accordance with the funding provisions of the charter and Section 1002.33(17), Florida Statutes, the School reports the number of full-time equivalent students and related data to the District.

Note 1: SUMMARY OF SIGNIFICANT ACCOUNTING POLICIES (Continued)

Under provisions of Section 1011.62, Florida Statutes, the District reports the number of full-time equivalent students and related data to the Florida Department of Education (FDOE) for funding through the Florida Education Finance Program (FEFP). Funding for the School is adjusted during the year to reflect the revised calculations by the FDOE under the FEFP and the actual weighted full-time equivalent (FTE) students reported by the School during designated full-time equivalent student survey periods. The Department may also adjust subsequent fiscal period allocations based upon an audit of the School's compliance in determining and reporting FTE and related data. Normally, such adjustments are treated as reductions or additions of revenue in the year when the adjustments are made.

The basic amount of funding through the FEFP under Section 1011.62 is the product of the (1) unweighted FTE, multiplied by (2) the cost factor for each program, multiplied by (3) the base student allocation established by the legislature. Additional funds for exceptional students who do not have a matrix of services are provided through the guaranteed allocation designated in Section 1011.62(1)(e)2., Florida Statutes.

FEFP funding may also be adjusted as a result of subsequent FTE audits conducted by the Florida Auditor General pursuant to Section 1010.305, Florida Statutes and Rule 6A-1.0453, Florida Administrative Code (FAC). Schools are required to maintain the following documentation for three years or until the completion of an FTE audit:

- Attendance and membership documentation (Rule 6A-1.044 FAC)
- Teacher certificates and other certification documentation (Rule 6A-1.0503 FAC)
- Documentation for instructors teaching out-of-field (Rule 6A-1.0503 FAC)
- Procedural safeguards for weighted programs (Rule 6A-6.03411 FAC)
- Evaluation and planning documents for weighted programs (Section 1010.305, Florida Statutes, and Rule 6A-6.03411, FAC)

State revenue funding is recorded as intergovernmental revenue. An administrative fee retained by the District is recorded as an other school administrative expense. This funding is received on a pro rata basis over a twelve month period and is adjusted for changes in the full-time equivalent (FTE) student population. Revenues that are earned but not available are reported as deferred inflows of resources until such time as they become available.

The School receives federal awards for the enhancement of various educational programs. Federal awards are generally received based on applications submitted to, and approved by, various granting agencies. For federal awards in which a claim to these grant proceeds is based on incurring eligible expenditures, revenue is recognized to the extent that eligible expenditures have been incurred.

Encumbrances

Encumbrance accounting, under which purchase orders, contracts, and other commitments for expenditure of monies are recorded as reservations of budget, is employed as an extension of the statutory required budgetary process. At year-end, outstanding encumbrances represent material

Note 1: SUMMARY OF SIGNIFICANT ACCOUNTING POLICIES (Continued)

purchase commitments for goods and services which were ordered, budgeted, and appropriated, but had not been received or completed at date. Although encumbrances lapse at year-end, it is the intention to substantially honor these encumbrances under authority provided in the subsequent year's budget. At year-end encumbrances in the general fund totaled \$86,630.

Income Taxes

Bay Haven Charter Academy, Inc. (Company) is responsible for the income taxes of the schools under its control, including North Bay Haven Charter Career Academy. The Company is a nonprofit corporation whose revenue is derived primarily from its five charter schools. The Company is exempt from income taxes under Section 501(c)(3) of the Internal Revenue Code. Accordingly, no provision for income taxes has been made in these financial statements. The Company has no unrelated business taxable income for the year ended June 30, 2021. The Company's federal income tax returns for 2018, 2019, and 2020 are subject to examination by the Internal Revenue Service. Tax returns are generally subject to examination for three years after they are filed.

Use of Estimates

The preparation of financial statements in conformity with generally accepted accounting principles requires management to make various estimates. Actual results could differ from those estimates.

Subsequent Events

Management has evaluated subsequent events through November 29, 2021, the date that the financial statements were available to be issued. No subsequent events occurring after this date have been evaluated for inclusion in these financial statements.

Recently Issued and Implemented Accounting Pronouncements

In fiscal year 2021, the School implemented Governmental Accounting Standards Board (GASB) Statement No. 84, *Fiduciary Activities*. This Statement improves guidance regarding the identification of fiduciary activities for accounting and financial reporting purposes and how those activities should be reported. GASB Statement No. 84 was implemented July 1, 2020. Implementation of the new standard did not affect the beginning fund balances.

The GASB has issued the following statements that will become effective in future years.

In June 2017, GASB issued Statement No. 87, *Leases*. The objective of this Statement is to better meet the information needs of financial statement users by improving accounting and financial reporting for leases by governments. This Statement increases the usefulness of governments' financial statements by requiring recognition of certain lease assets and liabilities for leases that previously were classified as operating leases and recognized as inflows of resources or outflows of resources based on payment provisions of the contract. It establishes a single model for lease accounting based on the foundational

Note 1: SUMMARY OF SIGNIFICANT ACCOUNTING POLICIES (Continued)

principle that leases are financings of the right to use an underlying asset. Under this Statement, a lessee is required to recognize a lease receivable and a deferred inflow of resources, thereby enhancing the relevance and consistency of information about governments' leasing activities. The requirements of this Statement were postponed by GASB Statement No. 95 to be effective for reporting periods beginning after June 15, 2021.

In June 2018, GASB issued Statement No. 89, Accounting for Interest Cost Incurred Before the End of a Construction Period. The objectives of this Statement are (1) to enhance the relevance and comparability of information about capital assets and the cost of borrowing for a reporting period and (2) to simplify accounting for interest cost incurred before the end of a construction period. This Statement requires that interest cost incurred before the end of a construction period be recognized as an expense in the period in which the cost is incurred for financial statements prepared using the economic resources measurement focus. The requirements of this Statement were postponed by GASB Statement No. 95 and are effective for reporting periods beginning after December 15, 2020.

In May 2020, GASB issued Statement No. 96, Subscription-based Information Technology Arrangements (SBITA). The objectives of this Statement (1) defines a SBITA; (2) establishes that a SBITA results in a right-to-use subscription asset—an intangible asset—and a corresponding subscription liability; (3) provides the capitalization criteria for outlays other than subscription payments, including implementation costs of a SBITA; and (4) requires note disclosures regarding a SBITA. The requirements of this Statement are effective for reporting periods beginning after June 15, 2022.

The School is evaluating the requirements of the above statements and their impact on reporting.

Note 2: RECONCILIATION OF GOVERNMENT-WIDE AND FUND FINANCIAL STATEMENTS

The following is an explanation of differences between the general fund balance sheet and statement of net position.

The total fund balance of the School's general fund (\$2,298,137) on the governmental funds balance sheet differs from the net position of governmental activities (\$743,407) reported in the statement of net position. This difference results primarily from the long-term economic focus of the statement of net position versus the current financial resources focus of the governmental funds balance sheet. Details of this difference are as follows:

Capital Related Items

When capital assets that are to be used in governmental activities are purchased or constructed, the costs of those assets are reported as expenditures in governmental funds. However, the statement of net position includes those capital assets of the School.

Cost of capital assets	\$ 16,006,836
Accumulated depreciation	(3,138,287)
Capital assets, net of accumulated depreciation	\$ 12,868,549

Note 2: RECONCILIATION OF GOVERNMENT-WIDE AND FUND FINANCIAL STATEMENTS (Continued)

Long-term Debt

Long-term liabilities applicable to the School's governmental activities are not reported as fund liabilities. All liabilities are reported in the statement of net position.

Revenue bonds payable	\$ 12,347,299
Discount on bonds payable	(292,074)
Net pension liability	3,295,915
Accrued compensated absences	83,567
Total long-term liabilities	\$ 15,434,707

Interest on Long-term Liabilities

Interest due on long-term liabilities applicable to the School's governmental activities are not reported as fund liabilities. All liabilities are reported in the statement of net position.

Interest payable \$ 206,002

Deferred Inflows and Outflows of Resources Related to Pensions

Deferred inflows and outflows of resources related to the net pension liability applicable to the School's governmental activities are not reported in the fund financial statements. All assets, deferred outflows of resources, liabilities, and deferred inflows of resources are reported in the statement of net position.

Deferred outflows of resources	\$ 1,214,658
Deferred inflows of resources	(122,251)
Deferred inflows and outflows of resources - pensions	\$ 1,092,407

Accounts Receivable

Certain grants receivable are recognized as revenues in the government-wide statements but not reported in the governmental funds as they are not considered available.

Accounts receivable \$ 125,023

The following is an explanation of differences between the governmental funds statement of revenues, expenditures and changes in fund balance and the government-wide statement of activities.

The statement of activities and governmental fund revenues, expenditures and changes in fund balance includes a reconciliation between net change in fund balance - total governmental funds and change in net position of governmental activities as reported in the government-wide statement of activities. One element of that reconciliation is governmental funds report capital outlays as expenditures. However, in the statement of activities the costs of these assets are allocated over their estimated useful lives and reported as depreciation expense. The details of this difference are as follows:

Note 2: RECONCILIATION OF GOVERNMENT-WIDE AND FUND FINANCIAL STATEMENTS (Continued)

Capital outlay	\$ 1,126,958
Depreciation	(661,715)
Net adjustment to increase net change in fund balance - total governmental	
funds to arrive at change in net position of governmental activities	\$ 465,243

Another element of that reconciliation is some expenses reported in the statement of activities do not require the use of current financial resources and, therefore, are not reported as expenditures in governmental funds. The details of this difference are as follows:

Compensated absences	\$ 63,641
Pension expense	335,170
Net adjustment to decrease net change in fund balance - total governmental	
funds to arrive at change in net position of governmental activities	\$ 398,811

Another element of that reconciliation is the issuance of long-term debt (i.e., bonds, leases) provides current financial resources to governmental funds, while the repayment of the principal of long-term debt consumes the current financial resources of governmental funds. Neither transaction, however, has any effect on net position. Also, the statement of net position reports interest accrued on long-term debt, whereas only the current interest expense is reported in the general fund. Also, governmental funds report the effect of premiums, discounts, and similar items when debt is first issued, whereas these amounts are deferred and amortized in the statement of activities. The details of this difference are as follows:

Principal payments	\$ 40,300
Amortization of bond premium/discount	(10,431)
Change in accrued interest	793
Net adjustment to increase net change in fund balance - total governmental	_
funds to arrive at changes in net position of governmental activities	\$ 30,662

Note 3: DETAILED NOTES ON ALL FUNDS

Deposits and Investments

Up to \$250,000 of the Company's bank balances per bank are covered by federal depository insurance (FDIC). Monies invested in amounts greater than the FDIC coverage are secured by the qualified public depositories pledging securities with the State Treasurer in such amounts required by the Florida Security for Public Depositories Act. In the event of a default or insolvency of a qualified public depositor, the State Treasurer will implement procedures for payment of losses according to the validated claims of the School pursuant to Section 280.08, Florida Statutes.

The School does not have an investment policy. Florida Statutes, Section 218.415, authorizes the School to invest surplus funds in the following:

Note 3: DETAILED NOTES ON ALL FUNDS (Continued)

Deposits and Investments (Continued)

- The Local Government Surplus Funds Trust Fund, or any intergovernmental investment pool authorized pursuant to the Florida Interlocal Cooperation Act of 1969, as provided in Section 163.01
- Securities and Exchange Commission registered money market funds with the highest credit quality rating from a nationally recognized rating agency
- Interest bearing time deposits or savings accounts in qualified public depositories, as defined in Section 280.02
- Direct obligations of the U.S. Treasury

The School's investments are held by a Securities Investor Protection Corporation (SIPC) member which insures balances up to \$500,000 with a \$250,000 limit on cash. The School's investments are in government money market funds, with a single brokerage firm, which qualifies as an external investment pool. At June 30, 2021, the School's investment total was \$1,019,887. The fair value of the School's position in the pool is equal to the value of the pooled shares or net asset value. Under GASB Codification I50: *Investments*, if a participant has an investment in a qualifying external investment pool that measures for financial reporting purposes all of its investments at amortized cost it should disclose the presence of any limitations or restrictions on withdrawals (such as redemption notice periods, maximum transaction amounts, and the qualifying external investment pool's authority to impose liquidity fees or redemption gates) in notes to the financial statements. As of June 30, 2021, there were no redemption fees or maximum transaction amounts, or any other requirements that serve to limit the School's access to 100 percent of their account value in either external investment pool. The credit rating of the investments is AAAm with a weighted average maturity of 54 days.

Custodial credit risk — Custodial credit risk for deposits is the risk in the event of the failure of a depository financial institution a government may not be able to recover deposits. Monies placed on deposit with financial institutions in the form of demand deposits, time deposits or certificate of deposits are defined as public deposits. The financial institutions in which the School places its deposits are certified as "qualified public depositories," as required under the Florida Security for Public Deposits Act. For an investment, this is the risk that, in the event of the failure of the counterparty, the School will not be able to recover the value of its investments or collateral securities that are in the possession of an outside party.

Interest rate risk – Interest rate risk is the possibility that interest rates will rise and reduce the fair value of an investment. The School follows Florida Statutes 218.415(17) as their investment policy which limits interest rate risk by allowing only certain investments.

Credit risk — Section I50: Investments of the GASB Codification requires that governments provide information about credit risk associated with their investments by disclosing the credit rating of investments in debt securities as described by nationally recognized statistical rating organizations. The School follows Florida Statutes 218.415(17) as their investment policy which limits investments to securities with specific ranking criteria.

Note 3: DETAILED NOTES ON ALL FUNDS (Continued)

Deposits and Investments (Continued)

Concentration risk — Section 150: Investments of the GASB Codification requires disclosures of investments in any one issuer that represents five percent or more of total investments, excluding investments issued or explicitly guaranteed by the U.S government, investments in mutual funds, external investments pools and other pooled investments. The School's investment policy does not address concentration risk. As of June 30, 2021, the School had investments of \$876,511 which were uninsured. However, all cash deposits were collateralized through Florida's multiple institution collateralized pool.

Restricted Investments

At June 30, 2021, the School had \$1,019,865 in restricted investments for sinking fund and reserve requirements related to their outstanding debt.

Accounts Receivable, Net

As of June 30, 2021, the School's accounts receivable, net of the allowance for doubtful accounts, is summarized as follows:

		General Fund Accounts Receivable		Governmental
	Fur			ivities' Accounts
	R			Receivable
District revenues	\$	63,641	\$	188,664
Employee deductions		15,976		15,976
Other		14,046		14,046
Total accounts receivable		93,663		218,686
Allowance for doubtful accounts		-		
Accounts receivable, net	\$	93,663	\$	218,686

Related Party Receivables, Payables, and Transfers

The District has granted charters for five schools that operate under the parent company, Bay Haven Charter Academy, Inc. During the year, the schools are operated together using intercompany payables, receivables and transfers as needed. At June 30, 2021, \$266,628 was due to North Bay Haven Charter Career Academy from the other schools for operating purposes. During the year ended June 30, 2021, \$130,000 was transferred to the School from other schools and no amounts were transferred from North Bay Haven Charter Career Academy to the other schools.

Note 3: DETAILED NOTES ON ALL FUNDS (Continued)

Capital Assets

Capital assets balances and activity for the year ended June 30, 2021 are as follows:

	Balance				Balance		
	June 30, 2020	Additions	Deletions Transfers		dditions Deletions Transfers J		June 30, 2021
Buildings	\$11,092,901	\$ 299,603	\$ -	\$ -	\$11,392,504		
Furniture, fixtures							
and equipment	712,250	125,070	(3,071)	-	834,249		
Computers	451,368	180,772	(119,554)	-	512,586		
Improvements other than							
buildings	1,872,124	486,858	-	110,117	2,469,099		
Land	742,173	-	-	-	742,173		
Construction in process	131,687	34,655	-	(110,117)	56,225		
Total capital assets	15,002,503	1,126,958	(122,625)	-	16,006,836		
Less accumulated depreciation	1						
Buildings	(1,528,936)	(314,155)	-	-	(1,843,091)		
Furniture, fixtures and							
equipment	(384,827)	(80,259)	3,071	-	(462,015)		
Computers	(364,561)	(43,358)	119,554	-	(288,365)		
Improvements other than							
buildings	(320,873)	(223,943)	-	-	(544,816)		
Total accumulated							
depreciation	(2,599,197)	(661,715)	122,625	-	(3,138,287)		
Total capital assets, net of							
accumulated depreciation	\$12,403,306	\$ 465,243	\$ -	\$ -	\$12,868,549		

Depreciation expense of \$661,715 was charged to governmental activities. Depreciation expense was not allocated to specific functions as their capital assets essentially serve all functions.

Long-term Debt and Liabilities - Direct Borrowings

On April 17, 2013, Bay County issued \$19,800,000 Educational Facilities Revenue Bonds, series 2013A and \$465,000 Taxable Educational Facilities Revenue Bonds, series 2013B for Bay Haven Charter Academy, Inc. The bonds were issued in order to: (i) finance, acquire and construct new facilities for the North Bay Haven Charter Middle School and the North Bay Haven Charter Career Academy (the "North Bay Haven Relocation Project"), (ii) refund the outstanding principal amount of a taxable land loan incurred by the Company with Branch Banking and Trust Company for purposes of financing the related land acquisition, (iii) fund general working capital needs of the Company, (iv) fund the reserve requirement to the reserve account in the bond fund, (v) fund capitalized interest with respect to the Series 2013 Bonds, and (vi) pay a portion of certain expenses incurred. The bonds bear interest at a rate of 5% for the 2013A series and 5% on the 2013B series and the bonds are set to mature starting September 1, 2033 and the last bonds will mature September 1,

Note 3: DETAILED NOTES ON ALL FUNDS (Continued)

Long-term Debt and Liabilities – Direct Borrowings (Continued)

2048. Of the total bond, \$12,564,299 was allocated to North Bay Haven Charter Career Academy. The bonds are secured by a lien on the land on which the schools sit and all assets thereon and a pledge of all capital funds and charter school operating funds appropriated each year to the District for operation of the School and any additional revenues generated by the operation of the School or leasing of the School. The remaining principal and interest payments on the School's portion of this debt as of June 30, 2021 total \$25,596,292. For the year ended June 30, 2021, principal and interest payments on the bond required 9% of pledged revenues. Principal and interest payments paid and pledged revenues for the year were \$659,496 and \$7,097,501 respectively.

In the event of default occurring and continuing, the trustee may declare the principal of all bonds to be due and payable immediately.

Debt service requirements to maturity on revenue bonds payable at June 30, 2021 are as follows:

Year ending		Amortization					
June 30,	Principal	Interest	of Discounts	Total			
2022	\$ 43,400	\$ 616,726	\$ (10,431) \$	649,695			
2023	46,500	614,158	(10,431)	650,227			
2024	49,600	612,870	(10,431)	652,039			
2025	49,600	609,150	(10,431)	648,319			
2026	105,400	605,275	(10,431)	700,244			
2027-2031	762,600	2,922,246	(52,155)	3,632,691			
2032-2036	979,600	2,704,440	(52,155)	3,631,885			
2037-2041	1,252,400	2,427,455	(52,155)	3,627,700			
2042-2046	4,495,000	1,725,150	(52,155)	6,167,995			
2047-2049	4,563,199	411,523	(31,299)	4,943,423			
Total	\$ 12,347,299	\$ 13,248,993	\$ (292,074) \$	25,304,218			

Short-term Debt

At June 30, 2021, Bay Haven Charter Academy, Inc. has two lines of credit for a total of \$750,000. Both lines have variable interest rates. The first line of credit which matured in August 2021, has an interest rate of LIBOR plus 2.75%, which was 2.84% at June 30, 2021, and is secured by a second lien on assignments and pledged revenues. The second line of credit, which matures in May 2023 has an interest rate 1% above the lender's prime rate, which was 4.25% at June 30, 2021, and is secured by a money market account with a balance of \$351,249. During the year, there were no proceeds or repayments on the lines of credit and the balance outstanding at June 30, 2021 was \$0.

Accrued Compensated Absences

The School's policy is to grant paid absences for vacation and sick leave. Employees are encouraged to use vacation time in the benefit period in which it is earned. There are two categories of employees, twelvemonth employees and ten-month employees.

Note 3: DETAILED NOTES ON ALL FUNDS (Continued)

Accrued Compensated Absences (Continued)

- Twelve-month employees: All exempt twelve-month employees are able to carryover and accrue up to a maximum of 40 hours of current year vacation time each year. If the employee has been employed by the School at least five years they may sell back their unused vacation time over the maximum allowed rollover hours for that particular benefit period. No employee is permitted to carry over more than 240 accrued hours of vacation to the next benefit period. After five years of service, upon termination of employment, these employees are eligible to receive pay for accrued unused vacation time.
- Ten-month employees: All ten-month employees are able to carryover and accrue up to a maximum of 16 hours of current year personal leave time. All unused personal leave in excess of 16 hours for that benefit period will be paid out at the employee's rate of pay at the end of the contract. No ten-month employee is permitted to carry over more than 22 accrued personal leave days to the next benefit period.

As of June 30, 2021, the School had \$83,567 in accrued compensated absences, of which \$56,779 was estimated to be current and \$26,788 was long-term.

Changes in Long-term Liabilities

Long-term liability activity for the year ended June 30, 2021, was as follows for governmental activities:

	Beginning Balance	Λ.	dditions	D.	eductions	Ending Balance	 e Within ne Year
	Dalatice	A	uuitions	N	eductions	Dalatice	 ile real
Governmental activities							
Revenue bonds -							
direct borrowings	\$12,085,094	\$	-	\$	(29,869)	\$12,055,225	\$ 43,400
Compensated absences	65,517		18,050		-	83,567	56,779
Net pension liability	2,645,274		650,641		-	3,295,915	-
Total governmental activity							
long-term liabilities	\$14,795,885	\$	668,691	\$	(29,869)	\$15,434,707	\$ 100,179

Fund Balance and Net Position Restrictions

The statement of net position and governmental fund balance sheet reports a restricted net position and fund balance of \$180,482 and \$1,156,396, respectively. Of these amounts none is restricted by enabling legislation. The following is a description of reported restrictions at June 30, 2021.

Restricted debt service – This restriction was established in conjunction with the issuance of debt and funded by initial deposits from the proceeds of such debt and by transfers from operating funds into sinking funds. The amount restricted for debt service for fund balance and net position are \$1,019,865 and \$43,951, respectively. The difference is \$769,912 of the restricted fund balance related to net investment in capital assets and \$206,002 of accrued interest on the statement of net position.

Note 3: DETAILED NOTES ON ALL FUNDS (Continued)

Fund Balance and Net Position Restrictions (Continued)

Restricted insurance proceeds — This restriction was established based on debt agreements which require all insurance proceeds in excess of \$50,000 for encumbered property be paid directly to the Trustee and then paid out similar to the original project proceeds through requisitions. The amount restricted for insurance proceeds for fund balance restricted and net position is \$22.

Restricted food service – This restriction was established based on 7 CFR Section 210.14 which requires that revenues received by food service be used only for the operation or improvement of the food service program. The amount restricted for food service is \$0.

Restricted school activities – This restriction was established based on third party restrictions associated with funds received by various school activity groups that can only be used by the group who raised the funds. The amount restricted for school activities is \$136,509.

Fund Balance Assignments and Nonspendable Balances

The governmental fund balance sheet reports a nonspendable balance of \$96,933. This is made up of \$94,583 in prepaids and \$2,350 in inventory.

The governmental fund balance sheet reports an assigned balance of \$176,131. This is made up of \$86,630 in assigned purchased orders and \$89,501 in funds assigned to school activities.

Net Investment in Capital Assets

The elements of net investment in capital assets as of June 30, 2021 were; capital assets (net of accumulated depreciation) of \$12,868,549, less long-term liabilities for revenue bonds of \$12,055,225, plus reserve cash financed by debt of \$769,912.

Note 4: DEFINED BENEFIT PENSION PLANS

General Information

The Florida Retirement System (FRS) was created pursuant to Chapter 121, Florida Statutes, in order to provide a defined benefit pension plan for participating public employees. FRS was amended in 1998 to add the Deferred Retirement Option Program (DROP) under the defined benefit plan and amended in 2000 to provide a defined contribution plan (the FRS Investment Plan) alternative to the defined benefit plan for FRS members. Chapter 112, Florida Statutes, established the Retiree Health Insurance Subsidy (HIS) Program, a cost-sharing multiple-employer defined benefit pension plan, to assist retired members of state-administered retirement systems in paying health insurance costs.

Note 4: DEFINED BENEFIT PENSION PLANS (Continued)

Essentially all regular employees of the School are eligible to enroll as members of the state-administered FRS. Provisions relating to FRS are established by Chapters 121 and 122, Florida Statutes; Chapter 112, Part IV, Florida Statutes; Chapter 238, Florida Statutes; and FRS Rules, Chapter 60S, Florida Administrative Code; wherein eligibility, contributions, and benefits are defined and described in detail.

Such provisions may be amended at any time by further action from the Florida Legislature. FRS is a single retirement system administered by the Florida Department of Management Services, Division of Retirement, and consists of the two cost-sharing multiple-employer defined benefit plans and other nonintegrated programs. A comprehensive annual financial report of FRS, which includes its financial statements, required supplementary information, actuarial reports, and other relevant information, is available from the Florida Department of Management Services web site (www.dms.myflorida.com).

Florida Retirement System Pension Plan

Plan Description

The FRS Pension Plan (Plan) is a cost-sharing multiple-employer defined benefit pension plan, with a DROP for eligible employees. The general classes of membership are as follows:

- Regular Members of FRS who do not qualify for membership in the other classes
- Drop Members of FRS who have effectively retired and continue covered employment for up to five years
- Reemployed Members of FRS who are employed after previous retirement under FRS

Employees enrolled in the Plan prior to July 1, 2011, vest at 6 years of creditable service and employees enrolled in the Plan on or after July 1, 2011, vest at 8 years of creditable service. All vested members, enrolled prior to July 1, 2011, are eligible for normal retirement benefits at age 62 or at any age after 30 years of service, except for members classified as special risk who are eligible for normal retirement benefits at age 55 or at any age after 25 years of service. All members enrolled in the Plan on or after July 1, 2011, once vested, are eligible for normal retirement benefits at age 65 or any time after 33 years of creditable service, except for members classified as special risk who are eligible for normal retirement benefits at age 60 or at any age after 30 years of service. Employees enrolled in the Plan may include up to 4 years of credit for military service toward creditable service. The Plan also includes an early retirement provision; however, there is a benefit reduction for each year a member retires before his or her normal retirement date. The Plan provides retirement, disability, death benefits, and annual cost-of-living adjustments to eligible participants.

The DROP program, subject to provisions of Section 121.091, Florida Statutes, permits employees eligible for normal retirement under the Plan to defer receipt of monthly benefit payments while continuing employment with an FRS participating employer. An employee may participate in DROP for a period not to exceed 60 months after electing to participate, except that certain instructional personnel may participate for up to 96 months. During the period of DROP participation, deferred monthly benefits are held in the FRS Trust Fund and accrue interest. The net pension liability does not include amounts for DROP participants, as these members are considered retired and are not accruing additional pension benefits.

Note 4: DEFINED BENEFIT PENSION PLANS (Continued)

Benefits Provided

Benefits under the Plan are computed on the basis of age and/or years of service, average final compensation, and service credit. Credit for each year of service is expressed as a percentage of the average final compensation. For members initially enrolled before July 1, 2011, the average final compensation is the average of the 5 highest fiscal years' earnings; for members initially enrolled on or after July 1, 2011, the average final compensation is the average of the 8 highest fiscal years' earnings. The total percentage value of the benefit received is determined by calculating the total value of all service, which is based on the retirement class to which the member belonged when the service credit was earned. Members are eligible for in-line-of-duty or regular disability and survivors' benefits. The following table shows the percentage value for each year of service credit earned:

	<u>Percent</u>
Class, initial enrollment, and retirement age/years of service	<u>Value</u>
Regular members initially enrolled before July 1, 2011	
Retirement up to age 62 or up to 30 years of service	1.60
Retirement at age 63 or with 31 years of service	1.63
Retirement at age 64 or with 32 years of service	1.65
Retirement at age 65 or with 33 or more years of service	1.68
Regular members initially enrolled on or after July 1, 2011	
Retirement up to age 65 or up to 33 years of service	1.60
Retirement at age 66 or with 34 years of service	1.63
Retirement at age 67 or with 35 years of service	1.65
Retirement at age 68 or with 36 or more years of service	1.68

As provided in Section 121.101, Florida Statutes, if the member was initially enrolled in FRS before July 1, 2011, and all service credit was accrued before July 1, 2011, the annual cost-of-living adjustment is 3 percent per year. If the member was initially enrolled before July 1, 2011, and has service credit on or after July 1, 2011, there is an individually calculated cost-of-living adjustment. The annual cost-of-living adjustment is a proportion of 3 percent determined by dividing the sum of the pre-July 2011 service credit by the total service credit at retirement multiplied by 3 percent. Plan members initially enrolled on or after July 1, 2011, will not have a cost-of-living adjustment after retirement.

Health Insurance Subsidy Program

Plan Description

The Health Insurance Subsidy (HIS) Program is a cost-sharing multiple-employer defined benefit pension plan established under Section 112.363, Florida Statutes, and may be amended by the Florida Legislature at any time. The benefit is a monthly payment to assist retirees of state-administered retirement systems in paying their health insurance costs and is administered by the Florida Department of Management Services, Division of Retirement.

Note 4: DEFINED BENEFIT PENSION PLANS (Continued)

Benefits Provided

For the fiscal year ended June 30, 2020, eligible retirees and beneficiaries received a monthly HIS payment of \$5 for each year of creditable service completed at the time of retirement, with a minimum HIS payment of \$30 and a maximum HIS payment of \$150 per month, pursuant to Section 112.363, Florida Statutes. To be eligible to receive a HIS Plan benefit, a retiree under a Stateadministered retirement system must provide proof of health insurance coverage, which may include Federal Medicare.

Contributions

The Florida Legislature establishes contribution rates for participating employers and employees. Contribution rates during the 2020-2021 fiscal year were as follows:

	Percentage of Gross Salary		
	Employee	Employer (1)	
Regular class	3.00%	10.00%	
DROP plan participants	0.00%	16.98%	
FRS, reemployed retiree	note (2)	note (2)	

Notes:

- 1) Employer rates include 1.66 percent for HIS. Employer rates, other than for DROP participants, include 0.06 percent for administrative/educational fees.
- 2) Contribution rates are dependent upon retirement class in which reemployed.

HIS is funded by required contributions from FRS participating employers as set by the Florida Legislature. Employer contributions are a percentage of gross compensation for all active FRS members. For the fiscal year ended June 30, 2021, the contribution rate was 1.66 percent of payroll pursuant to Section 112.363, Florida Statutes. HIS contributions are deposited in a separate trust fund from which payments are authorized. HIS benefits are not guaranteed and are subject to annual legislative appropriation. In the event the legislative appropriation or available funds fail to provide full subsidy benefits to all participants, benefits may be reduced or canceled.

The School's contributions for the year ended June 30, 2021, were \$228,349 to FRS and \$51,269 to HIS.

Pension Liabilities and Pension Expense

The School reports a liability for its proportionate share of net pension liabilities. Net pension liabilities were measured as of June 30, 2020, and the total pension liabilities used to calculate the net pension liability were determined by an actuarial valuation dated July 1, 2020. The School's proportions of the net pension liability was based on the School's actuarially determined share of contributions to the pension plans, relative to the contributions of all participating entities.

Note 4: DEFINED BENEFIT PENSION PLANS (Continued)

Year ended June 30, 2021	FRS			HIS	
Net pension liability	\$	2,260,715	\$	1,035,200	
Proportion at:					
Current measurement date	0.0	05216054%	0.0	008478406%	
Prior measurement date	0.0	05014966%	0.0	008206182%	
Pension expense	\$	426,406	\$	109,832	

Deferred Outflows/Inflows of Resources Related to Pensions

At June 30, 2021, the School reported deferred outflows of resources and deferred inflows of resources related to pensions from the following sources:

	FRS			
	Deferred		D	eferred
	Ou	Outflows of		flows of
	Resources		Resources	
Effect of economic/demographic gains or losses (difference				
between expected and actual experience)	\$	86,522	\$	-
Effect of assumptions changes or inputs		409,261		-
Net difference between projected and actual investment earnings		134,605		-
Changes in proportion and differences between contributions				
and proportionate share of contributions		71,653		36,750
Contributions subsequent to the measurement date		228,349		_
Total	\$	930,390	\$	36,750

	HIS			
		Deferred Outflows of Resources		Deferred
	Οι			Inflows of
	R			Resources
Effect of economic/demographic gains or losses (difference between expected and actual experience) Effect of assumptions changes or inputs Net difference between projected and actual investment earnings	\$	42,346 111,313 827	\$	799 60,194 -

(Continued)

Note 4: DEFINED BENEFIT PENSION PLANS (Continued)

		HIS			
		Deferred Outflows of		Deferred	
	Οι			flows of	
	Resources		Resources		
Changes in proportion and differences between contributions					
and proportionate share of contributions	\$	78,514	\$	24,508	
Contributions subsequent to the measurement date		51,268		-	
Total	\$	284,268	\$	85,501	

Deferred outflows of resources related to employer contributions paid subsequent to the measurement date and prior to the employer's fiscal year-end will be recognized as a reduction of the net pension liability in the reporting period ending June 30, 2020. Other amounts reported as deferred outflows of resources and deferred inflows of resources related to pension expense will be recognized as follows:

Measurement period ending June 30,	FRS Expense		HIS Expense	
2021	\$	141,207	\$	50,362
2022		209,133		32,598
2023		178,309		10,385
2024		107,381		16,063
2025		29,261		19,181
Thereafter		-		18,910
	•			
Total	\$	665,291	\$	147,499

Actuarial Assumptions

The total pension liability for each of the defined benefit plans was measured as of June 30, 2020. The total pension liability for FRS was determined by an actuarial valuation dated June 30, 2020. The total pension liability for HIS was determined by an actuarial valuation dated June 30, 2020. The total pension liability for each of the plans was determined using the individual entry-age normal actuarial cost method and the following significant actuarial assumptions:

	FRS	HIS
Inflation	2.40%	2.40%
Salary increases	3.25%	3.25%
Investment rate of return	6.80%	N/A
Discount rate	6.80%	2.21%

Mortality assumptions for both plans were based on the PUB-2010 based table projected generationally with Scale MP-2018. The actuarial assumptions used in the FRS valuation dated June 30, 2020 were based on the results of an actuarial experience study for the period July 1, 2013, through June 30, 2018.

Note 4: DEFINED BENEFIT PENSION PLANS (Continued)

No experience study has been completed for the HIS valuation, as it is on a pay-as-you-go basis, but the actuarial assumptions used for the valuation were based on certain results from the most recent experience study for FRS.

The following changes in key actuarial assumptions occurred in 2020:

- FRS: The long-term expected rate of return and the discount rate used to determine the total pension liability decreased from 6.90% to 6.80%.
- HIS: The municipal bond index rate and the discount rate used to determine the total pension liability decreased from 3.50% to 2.21% and the mortality assumption was changed from Generational RR-2000 with Projection Scale BB tables to PUB-2010 base table, projected generationally with Scale MP-2018.

The long-term expected investment rate of return was not based on historical returns, but instead was based on a forward looking capital market economic model. Each asset class assumption is based on a consistent set of underlying assumptions, and includes an adjustment for the inflation assumption. For FRS, the table below summarizes the target allocation and best estimates of arithmetic and geometric real rates of return for each major asset class:

			Compound	
		Annual	Annual	
	Target	Arithmetic	(Geometric)	Standard
	Allocation	Return	Return	Deviation
Cash	1.0%	2.2%	2.2%	1.2%
Fixed income	19.0%	3.0%	2.9%	3.5%
Global equity	54.2%	8.0%	6.7%	17.1%
Real estate (property)	10.3%	6.4%	5.8%	11.7%
Private equity	11.1%	10.8%	8.1%	25.7%
Strategic investments	4.4%	5.5%	5.3%	6.9%
	100%			

Discount Rate

The discount rate used to measure the total pension liability for FRS was 6.8%. FRS' fiduciary net position was projected to be available to make all projected future benefit payments of current active and inactive employees. Therefore, the discount rate for calculating the total pension liability is equal to the long-term expected rate of return.

Because HIS is essentially funded on a pay-as-you-go basis, a municipal bond rate of 2.21% was used to determine the total pension liability for the program. The Bond Buyer General Obligation Bond 20-Bond Municipal Bond Index was used as the applicable municipal bond index.

Note 4: DEFINED BENEFIT PENSION PLANS (Continued)

Sensitivity Analysis

The following tables demonstrate the sensitivity of the net pension liability to changes in the discount rate. The sensitivity analysis shows the impact to the School's proportionate share of the net pension liability if the discount rate was 1% higher or 1% lower than the current discount rate.

FRS Net Pension Liability				HIS Net Pension Liability		
		Current			Current	
	1 % Decrease	Discount Rate	1 % Increase	1 % Decrease	Discount Rate	1 % Increase
	5.80%	6.80%	7.80%	1.21%	2.21%	3.21%
	3,470,810	2,260,715	1,090,091	1,158,223	1,035,200	874,062

Pension Plans' Fiduciary Net Position

Detailed information about the pension plans' fiduciary net position is available in the State's separately issued financial reports.

Payables to the Pension Plan

As of June 30, 2021, the School reported no payable to either pension plan.

Note 5: DEFINED CONTRIBUTION PLAN

The SBA administers the defined contribution plan officially titled the FRS Investment Plan. The Investment Plan is reported in the SBA's annual financial statements and in the State of Florida's Comprehensive Annual Financial Report.

As provided in Section 121.4501, Florida Statutes, eligible FRS members may elect to participate in the Investment Plan in lieu of the FRS defined benefit plan. District employees participating in DROP are not eligible to participate in the Investment Plan. Employer and employee contributions, including amounts contributed to individual member's accounts, are defined by law, but the ultimate benefit depends in part on the performance of investment funds. Retirement benefits are based upon the value of the member's account upon retirement. Benefit terms, including contribution requirements, for the Investment Plan are established and may be amended by the Florida Legislature. The Investment Plan is funded with the same employer and employee contribution rates, based on salary and membership class, as the FRS defined benefit plan. Contributions are directed to individual member accounts and the individual members allocate contributions and account balances among various approved investment choices. Costs of administering the Investment Plan, including the FRS Financial Guidance Program, are funded through an employer contribution of 0.06 percent of payroll and by forfeited benefits of Investment Plan members. Allocations to the Investment Plan member accounts during the 2020-2021 fiscal year were as follows:

Note 5: DEFINED CONTRIBUTION PLAN (Continued)

	Percentage of	f Gross Salary
	Employee	Employer
FRS, Regular	3.00%	3.30%

For all membership classes, employees are immediately vested in their own contributions and are vested after 1 year of service for employer contributions and investment earnings, regardless of membership class. If an accumulated benefit obligation for service credit originally earned under the FRS Pension Plan is transferred to the Investment Plan, the member must have the years of service required for FRS Pension Plan vesting (including the service credit represented by the transferred funds) to be vested for these funds and the earnings on the funds. Nonvested employer contributions are placed in a suspense account for up to 5 years. If the employee returns to FRS-covered employment within the 5 year period, the employee will regain control over their account. If the employee does not return within the 5 year period, the employee will forfeit the accumulated account balance. For the fiscal year ended June 30, 2021, the information for the amount of forfeitures was unavailable from the SBA; however, management believes that these amounts, if any, would be immaterial to the School.

After termination and applying to receive benefits, the member may rollover vested funds to another qualified plan, structure a periodic payment under the Investment Plan, receive a lump-sum distribution, leave the funds invested for future distribution, or any combination of these options. Disability coverage is provided in which the member may either transfer the account balance to the FRS Pension Plan when approved for disability retirement to receive guaranteed lifetime monthly benefits under the FRS Pension Plan or remain in the Investment Plan and rely upon that account balance for retirement income.

The School's Investment Plan pension expense totaled \$28,274 for the fiscal year ended June 30, 2021.

Note 6: CAPITAL APPROPRIATIONS FUNDING

The Florida Department of Education has approved a Charter School Capital Outlay (CSCO) award for the School. In each year that funds are appropriated by the State for charter school capital outlay purposes, those funds are allocated among eligible charter schools. The funds for the School's allocation are transferred to the School once a CSCO Plan has been provided to and approved by the sponsoring district. For the year ended June 30, 2021, the School's CSCO award totaled \$454,776. CSCO funds of \$454,776 have been recognized in the accompanying statement of revenues, expenditures and changes in fund balance that relate to various capital expenditures, repairs and maintenance. If the CSCO funds are used to acquire tangible property assets, Bay County District School Board has a reversionary interest in those assets. In the event of nonrenewal, termination, or breach of the Charter School Agreement, ownership of the assets would revert to the District.

Note 7: RISK MANAGEMENT

The School is exposed to various risks of loss related to torts; theft of, damage to, and destruction of assets; errors and omissions; injuries to employees; and natural disasters. There have been no claims in excess of insurance coverage limits during the past three years.

The School purchases separate commercial insurance coverage for workers' compensation, liability, and property damage. Coverage for workers' compensation and automobile claims are limited to the maximum liability exposure the School faces under Florida statutes. Coverage for general liability claims is a maximum of \$1,000,000 and coverage for umbrella liability claims is a maximum of \$9,000,000.

The commercial insurance carried is a claims incurred policy for which the School is covered for claims originating against the School during the policy period. The amount of coverage is dependent on the date of the liability-imposing event. The School has maintained continuous coverage and does not believe it has any exposure to events which occurred prior to the year ended June 30, 2021.

Note 8: COMMITMENTS AND CONTINGENCIES

During the ordinary course of its operation, the School is party to various claims, legal actions, and complaints. While the ultimate effect of such litigation cannot be ascertained at this time, in the opinion of counsel for the School, the liabilities which may arise from such actions would not result in losses which would exceed the liability insurance limits in effect at the time the claim arose or otherwise materially affect the financial condition of the School or results of activities.

Amounts received or receivable from grantor agencies are subject to audit and adjustment by grantor agencies, principally the federal and state governments. Any disallowed claims, including amounts already collected, may constitute a liability of the applicable fund(s). The amount, if any, of expenditures from current or prior years which may be disallowed by the grantor cannot be determined at this time although the School expects such amounts not recorded, if any, to be immaterial.

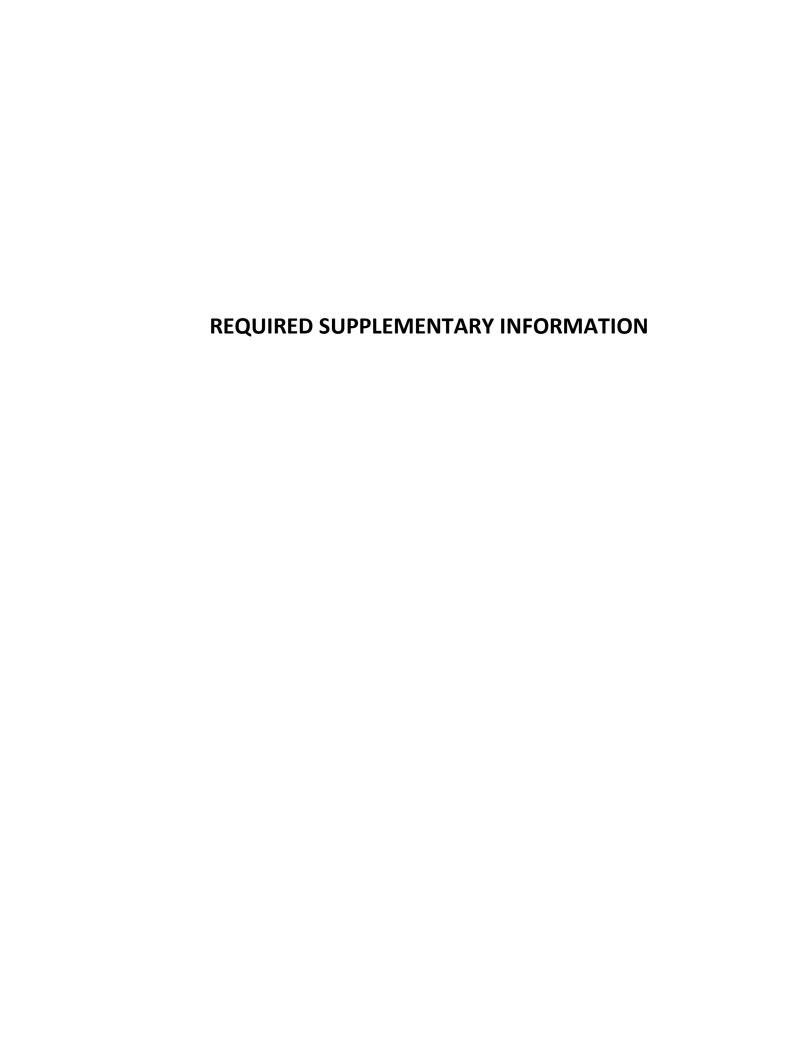
The School has active construction projects as of June 30, 2021. At year-end, the School's commitments with contractors are as follows:

			F	Remaining
	Tota	al Contract	Con	nmitments as
	Con	nmitments	of J	une 30, 2021
HVAC replacement, crosswalk signal, tennis court lights, and sign	\$	133,703	\$	25,479
HVAC replacement, crosswalk signal, and tennis court lights		161,892		161,892
Marine science and administration building		63,250		28,596
				_
Total	\$	358,845	\$	215,967

Note 9: UNCERTAINTIES

Covid-19

In March 2020, the World Health Organization made the assessment that the outbreak of a novel coronavirus (COVID-19) can be characterized as a pandemic. As a result, uncertainties have arisen that may have a significant impact on the operations of the School. The occurrence and extent of such an impact will depend on future developments, including (i) the duration and spread of the virus, (ii) government quarantine measures, (iii) voluntary and precautionary restrictions on travel or meetings, (iv) the effects on the financial markets, and (v) the effects on the economy overall, all of which are uncertain.



North Bay Haven Charter Career Academy Schedule of the School's Proportionate Share of the Net Pension Liability – Florida Retirement System Last 10 Fiscal Years

June 30,	2020	2019	2018 2017		2016 2015		2014	2013 *	2012 *	2011 *	
School's proportion of the net pension liability	0.0052161%	0.0050150%	0.0052018%	0.0045906%	0.0045298%	0.0043518%	0.0040308%	N/A	N/A	N/A	
School's proportionate share of the net pension liability	\$ 2,260,715	\$ 1,727,084	\$ 1,566,815	\$ 1,358,989	\$ 1,143,781	\$ 592,254	\$ 278,780	N/A	N/A	N/A	
School's covered payroll	\$ 2,944,677	\$ 2,745,516	\$ 2,747,234	\$ 2,366,420	\$ 2,286,193	\$2,093,559	\$2,078,210	N/A	N/A	N/A	
School's proportionate share of the net pension liability as a percentage of its covered payroll	76.77%	62.91%	57.03%	57.43%	50.03%	28.29%	13.41%	N/A	N/A	N/A	
Plan fiduciary net position as a percentage of the total pension liability	78.85%	82.61%	84.26%	83.89%	84.88%	92.00%	96.09%	N/A	N/A	N/A	

^{*} Disclosures for 2011 through 2013 are N/A because comparable information is not available at this time.

North Bay Haven Charter Career Academy Schedule of the School's Contributions – Florida Retirement System Last 10 Fiscal Years

Year ended June 30,	2021	2020 2019		2018	2017	2016	2015	2014	2013 *	2012 *	
Contractually required contribution	\$ 228,349	\$ 173,306	\$ 156,505	\$ 132,487	\$ 119,562	\$ 110,467	\$ 111,794	\$ 88,291	N/A	N/A	
Contributions in relation to the contractually required contribution	(228,349)	(173,306)	(156,505)	(132,487)	(119,562)	(110,467)	(111,794)	(88,291)	N/A	N/A	
Contribution deficiency/(excess)	\$ -	\$ -	\$ -	\$ -	\$ -	\$ -	\$ -	\$ -	N/A	N/A	
School's covered payroll	\$ 3,089,212	\$ 2,944,677	\$ 2,745,516	\$ 2,747,234	\$ 2,366,420	\$ 2,286,193	\$ 2,093,559	\$ 2,078,210			
Contributions as a percentage of covered payroll	7.39%	5.89%	5.70%	4.82%	5.05%	4.83%	5.34%	4.25%	N/A	N/A	

^{*} Disclosures for 2012 and 2013 are N/A because comparable information is not available at this time.

North Bay Haven Charter Career Academy Schedule of the School's Proportionate Share of the Net Pension Liability – Health Insurance Subsidy Program Last 10 Fiscal Years


June 30,	2020 2019 2018 2017 2		2016	2015	2014	2013 *	2012 *	2011 *		
School's proportion of the net pension liability	0.0084784%	0.0082062%	0.0083830%	0.0073849%	0.0074057%	0.0069005%	0.0061705%	N/A	N/A	N/A
School's proportionate share of the net pension liability	\$ 1,035,200	\$ 918,190	\$ 887,267	\$ 789,627	\$ 863,105	\$ 703,735	\$ 584,656	N/A	N/A	N/A
School's covered payroll	\$ 2,944,677	\$ 2,745,516	\$ 2,747,234	\$ 2,366,420	\$ 2,286,193	\$2,093,559	\$2,078,210	N/A	N/A	N/A
School's proportionate share of the net pension liability as a percentage of its covered payroll	35.15%	33.44%	32.30%	33.37%	37.75%	33.61%	28.13%	N/A	N/A	N/A
Plan fiduciary net position as a percentage of the total pension liability	3.00%	2.63%	2.15%	1.64%	0.97%	0.50%	0.99%	N/A	N/A	N/A

^{*} Disclosures for 2011 through 2013 are N/A because comparable information is not available at this time.

North Bay Haven Charter Career Academy Schedule of the School's Contributions – Health Insurance Subsidy Program Last 10 Fiscal Years

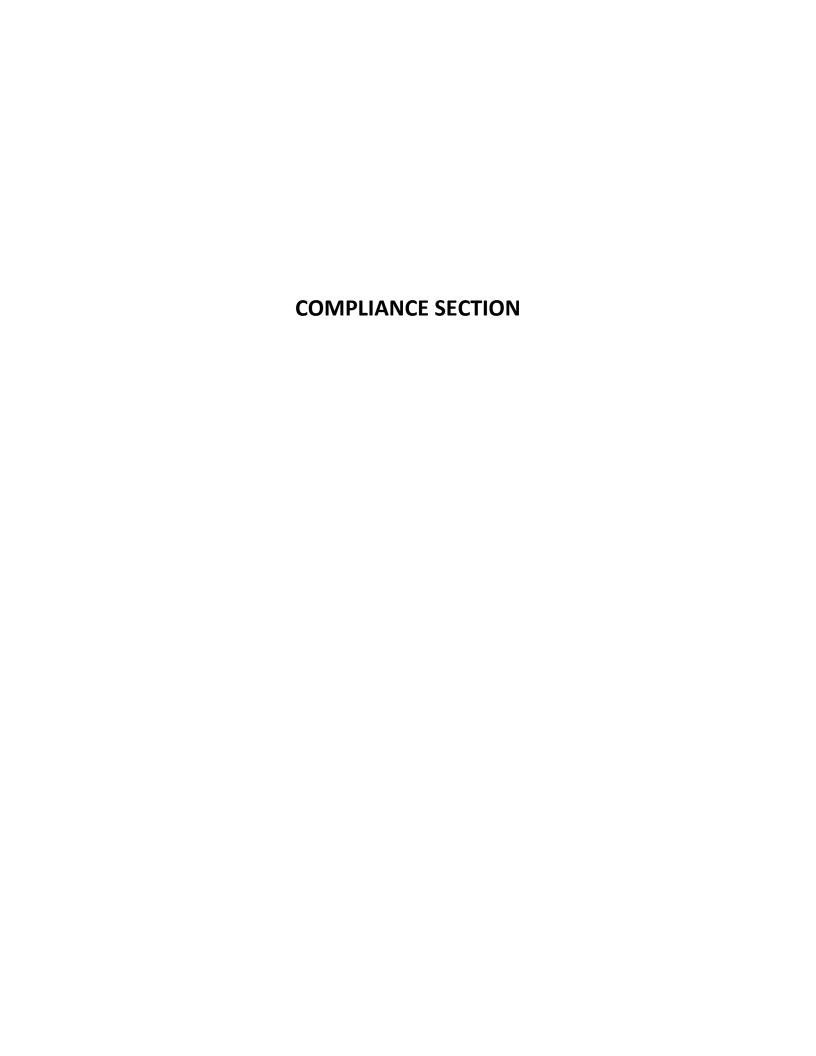
Year ended June 30,	2021	2020	2019	2018	2017	2016	2015	2014	2013 *	2012 *
Contractually required contribution	\$ 51,269	\$ 48,856	\$ 45,863	\$ 40,628	\$ 39,102	\$ 37,959	\$ 26,378	\$ 20,677	N/A	N/A
Contributions in relation to the contractually required contribution	(51,269) (48,856)	(45,863)	(40,628)	(39,102)	(37,959)	(26,378)	(20,677)	N/A	N/A
Contribution deficiency/(excess)	\$ -	\$ -	\$ -	\$ -	\$ -	\$ -	\$ -	\$ -	N/A	N/A
School's covered payroll	\$ 3,089,212	\$ 2,944,677	\$ 2,745,516	\$ 2,747,234	\$ 2,366,420	\$2,286,193	\$2,093,559	\$2,078,210		
Contributions as a percentage of covered payroll	1.66%	6 1.66%	1.67%	1.48%	1.65%	1.66%	1.26%	0.99%	N/A	N/A

^{*} Disclosures for 2012 and 2013 are N/A because comparable information is not available at this time.



North Bay Haven Charter Career Academy Schedule of Revenues and Expenditures – General Fund (Management Format) Year Ended June 30, 2021

	Account	_														Total
Revenues		='													•	
Federal sources	3100															\$ 12,992
Federal sources through state	3200															420,072
State sources	3300															6,219,034
Local sources	3400															443,678
Other financing sources	3600															131,725
Long-term debt proceeds and																
insurance loss recovery	3700															61,143
Total revenues															·	7,288,644
		100) Employee	200	Employee	300 Pu	rchased	400	Energy	50	0 Materials	600	Capital	700 Other		
			Salaries	В	Benefits	Serv	/ices	Sei	rvices	8	& Supplies	Οι	utlay	Expenditures		
Expenditures																
Regular instruction	5100	\$	2,204,497	\$	513,798	\$	48,024	\$	-	\$	321,555	\$	28,428	\$	83,445	3,199,747
Exceptional instruction	5200		139,926		30,861		2,422		_		3,382		-		-	176,591
Other instruction	5900		, -		-		86,283		-		106,328		15		6	192,632
Pupil services	6100		182,011		37,603		1,221		_		5,353		6,994		_	233,182
Instructional media services	6200		13,043		2,355		-		_		1,489		-		1,000	17,887
Instructional staff training services	6400		-		-		24,784		-		2,866		-		58	27,708
Instructional related technology	6500		-		-		7,184		-		52,603	:	168,909		-	228,696
Board services	7100		-		-		53,190		_		-		-		_	53,190
General administrative services	7200		192,723		25,124		28,241		25		13,727		682		24,928	285,450
School administrative services	7300		400,085		96,869		55,528		95		7,261		2,902		34,358	597,098
Facilities acquisition and																
construction	7400		-		-		17,708		-		-	•	799,031		-	816,739
Fiscal services	7500		-		-		311		-		5,318		2,642		-	8,271
Food services	7600		63,218		17,126		1,587		-		83,873		7,357		3,484	176,645
Pupil transportation services	7800		43,864		10,610		12,488		4,844		1,139		-		960	73,905
Operation of plant	7900		73,513		21,101	2	38,594	1	113,920		49,346		82,004		10,322	588,800
Maintenance of plant	8100		34,446		11,213		91,301		16		8,877		27,994		731	174,578
Debt service	9200															
Redemption of principal			-		-		-		-		-		-		40,300	40,300
Interest			-		-		-		-						619,196	619,196
Total expenditures		\$	3,347,326	\$	766,660	\$ 6	68,866	\$ 1	118,900	\$	663,117	\$ 1,	126,958	\$	818,788	7,510,615
Net change in fund balance															<u></u>	\$ (221,971)





Carr, Riggs & Ingram, LLC 14101 Panama City Beach Parkway Suite 200 Panama City Beach, FL 32413

(850) 784-6733 (850) 784-4866 (fax) www.cricpa.com

INDEPENDENT AUDITORS' REPORT ON INTERNAL CONTROL OVER FINANCIAL REPORTING AND ON COMPLIANCE AND OTHER MATTERS BASED ON AN AUDIT OF FINANCIAL STATEMENTS PERFORMED IN ACCORDANCE WITH GOVERNMENT AUDITING STANDARDS

To the Board of Directors Bay Haven Charter Academy, Inc. Panama City, Florida

We have audited, in accordance with the auditing standards generally accepted in the United States of America and the standards applicable to financial audits contained in *Government Auditing Standards* issued by the Comptroller General of the United States, the financial statements of the governmental activities, the discretely presented component unit, and the major fund of North Bay Haven Charter Career Academy (School), as of and for the year ended June 30, 2021, and the related notes to financial statements, which collectively comprise the School's basic financial statements and have issued our report thereon dated November 29, 2021.

Internal Control Over Financial Reporting

In planning and performing our audit of the financial statements, we considered the School's internal control over financial reporting as a basis for designing audit procedures that are appropriate in the circumstances for the purpose of expressing our opinions on the financial statements, but not for the purpose of expressing an opinion on the effectiveness of the School's internal control. Accordingly, we do not express an opinion on the effectiveness of the School's internal control.

A deficiency in internal control exists when the design or operation of a control does not allow management or employees, in the normal course of performing their assigned functions, to prevent, or detect and correct, misstatements on a timely basis. A material weakness is a deficiency, or a combination of deficiencies, in internal control, such that there is a reasonable possibility that a material misstatement of the entity's financial statements will not be prevented, or detected and corrected, on a timely basis. A significant deficiency is a deficiency, or a combination of deficiencies, in internal control that is less severe than a material weakness, yet important enough to merit attention by those charged with governance.

Our consideration of internal control was for the limited purpose described in the first paragraph of this section and was not designed to identify all deficiencies in internal control that might be material weaknesses or significant deficiencies. Given these limitations, during our audit we did not identify any deficiencies in internal control that we consider to be material weaknesses. However, material weaknesses may exist that have not been identified.

Compliance and Other Matters

As part of obtaining reasonable assurance about whether the School's financial statements are free from material misstatement, we performed tests of its compliance with certain provisions of laws, regulations, contracts, and grant agreements, noncompliance with which could have a direct and material effect on the financial statements. However, providing an opinion on compliance with those provisions was not an objective of our audit, and accordingly, we do not express such an opinion. The results of our tests disclosed no instances of noncompliance or other matters that are required to be reported under *Government Auditing Standards*.

Purpose of This Report

The purpose of this report is solely to describe the scope of our testing of internal control and compliance and the results of that testing, and not to provide an opinion on the effectiveness of the entity's internal control or on compliance. This report is an integral part of an audit performed in accordance with *Government Auditing Standards* in considering the School's internal control and compliance. Accordingly, this communication is not suitable for any other purpose.

Certified Public Accountants Panama City Beach, Florida

Cau, Rigge & Ingram, L.L.C.

November 29, 2021



Carr, Riggs & Ingram, LLC 14101 Panama City Beach Parkway Suite 200 Panama City Beach, FL 32413

(850) 784-6733 (850) 784-4866 (fax) www.cricpa.com

INDEPENDENT AUDITORS' MANAGEMENT LETTER

To the Board of Directors Bay Haven Charter Academy, Inc. Panama City, Florida

Report on the Financial Statements

We have audited the financial statements of North Bay Haven Charter Career Academy (School), a component unit of Bay County District School Board, as of and for the fiscal year ended June 30, 2021, and have issued our report thereon dated November 29, 2021.

Auditors' Responsibility

We conducted our audit in accordance with auditing standards generally accepted in the United States of America; the standards applicable to financial audits contained in *Government Auditing Standards* issued by the Comptroller General of the United States; and Chapter 10.850, Rules of the Auditor General.

Other Reporting Requirements

We have issued our Independent Auditors' Report on Internal Control over Financial Reporting and on Compliance and Other Matters Based on an Audit of Financial Statements Performed in Accordance with *Government Auditing Standards*. Disclosures in that report, which is dated November 29, 2021, should be considered in conjunction with this management letter.

Prior Audit Findings

Section 10.854(1)(e)1., Rules of the Auditor General, requires that we determine whether or not corrective actions have been taken to address findings and recommendations made in the preceding annual financial audit report. Corrective actions have been taken to address findings and recommendations made in the preceding annual financial audit report.

Official Title

Section 10.854(1)(e)5., Rules of the Auditor General, requires that the name or official title of the entity and the school code assigned by the Florida Department of Education be disclosed in this management letter. The official title and the school code assigned by the Florida Department of Education of the entity are North Bay Haven Charter Career Academy (0741).

Financial Condition and Management

Sections 10.854(1)(e)2. and 10.855(11), Rules of the Auditor General, require us to apply appropriate procedures and communicate whether or not the School has met one or more of the conditions described in Section 218.503(1), Florida Statutes, and to identify the specific condition(s)

met. In connection with our audit, we determined that the School did not meet any of the conditions described in Section 218.503(1), Florida Statutes.

Pursuant to Sections 10.854(1)(e)6.a. and 10.855(12), Rules of the Auditor General, we applied financial condition assessment procedures for the School. It is management's responsibility to monitor the School's financial condition, and our financial condition assessment was based in part on representations made by management and review of financial information provided by same.

Section 10.854(1)(e)3., Rules of the Auditor General, requires that we communicate any recommendations to improve financial management. In connection with our audit, we did not have any such recommendations.

Transparency

Sections 10.854(1)(e)7. and 10.855(13), Rules of the Auditor General, require us to apply appropriate procedures and communicate the results of our determination as to whether the School maintains on its Web site the information specified in Section 1002.33(9)(p), Florida Statutes. In connection with our audit, we determined that the School maintained on its website the information specified in Section 1002.33(9)(p), Florida Statutes.

Additional Matters

Section 10.854(1)(e)4., Rules of the Auditor General, requires us to communicate noncompliance with provisions of contracts or grant agreements, or abuse, that have occurred, or are likely to have occurred, that have an effect on the financial statements that is less than material but warrants the attention of those charged with governance. In connection with our audit, we did not note any such findings.

Purpose of This Letter

Our management letter is intended solely for the information and use of the Joint Legislative Auditing Committee, members of the Florida Senate and the Florida House of Representatives, the Florida Auditor General, Federal and other granting agencies, the Board of Directors, applicable management, and the Bay County District School Board and is not intended to be and should not be used by anyone other than these specified parties.

Can, Rigge & Ingram, L.L.C.
Certified Public Accountants

Panama City Beach, Florida

November 29, 2021